


https://www.eevblog.com/forum/testgear/fluke-pm6690-12-digits-frequency-counter/?all

And it's one of those long form factor units, next to it is a Siglent SDG2082X function gen



The unit powers up when plugged in and the fan starts whirring.... sort of annoying. Over the next few minutes it cranks up at least 3 times to be rather loud for such an instrument.... but at least it's off in standby (though I'm sure the OCXO is still going)

The model number is a PM6690/AN, which isn't listed as an official spec in Fluke's datasheet... it's supposed to have a three digit code not a two letter one. Also fluke never mentions a 2.7GHz channel C option, they start at 3GHz. So I navigate to the information menu...

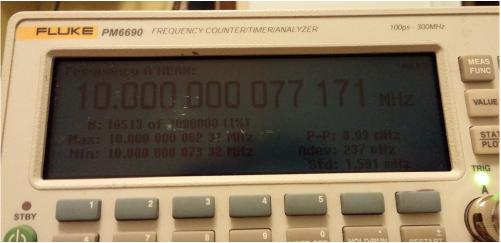


...and the installed option codes aren't listed on Fluke's datasheets.... but they are listed as valid options for the CNT-90. The option 30 timebase is their mid tier OCXO (a notch under the best and two up from the base) and option 10 is the 3GHz input C - not the 2.7GHz specified on the front, but in the datasheet it breaks down the input voltage range for different bands and 2.7-3GHz is the lowest

# Fluke PM6690 12 digit/s frequency counter - Page 1

- maybe that wasn't to Fluke's desired spec so they said only 2.7GHz? Also the firmware is from 2006, as is the boards, I found after I opened it up.

Of course, I knew the screen had some damage, but I didn't expect the backlight to die in the first hour - was making odd waving patterns in the beginning, then went to half brightness for a bit, then just went out.



It was time to dig into the thing.



Pretty clean inside, pretty solid construction, no loose bits and no obvious damage or mods (the cal sticker had been broken by someone before me!) Also another confirmation that it basically is a CNT-90:



Thanks Bjorn!

The bottom of the board is just some decoupling:



The input C board:



The timebase, a quick google doesn't give me much, but given where the performance is and the option code, I have a good idea.



And hiding under the PSU there's actually a few chips... including this Sharp ARM SoC running the thing.



So I took off the front board with 2 screws (it's been all torx so far) and took a look. The schematic made it easy to find the backlight power, and it's just 5V to some LEDs built into the screen. I follow the trace and.... the solder joint is dry and looks cracked, one more on the other side of the screen too. So a little flux and solder later, and the backlight is back on. Still have some wavies in the screen (I scope probed it when it was dead and the power line was stable, but may be worth probing again), but the light has been going for hours and seems fine to me.

The noisy fan is actually a decent fan (NMB) that is pretty quiet uninstalled. there's no vibration damping and because it's right up against the chassis, the fan grille actually blocks a lot of the airflow and makes most of the noise. I have a quieter one I want to install instead and will use some rubber washers and a little extra distance as well, but I'm surprised the thing needs a fan.... the highest temps I could find on the board were high 40s Celsius with the noncontact thermometer. Maybe they just have it to make sure things don't heat up too much for the OCXO when in a bad environment. And these high 40s, low 40s on the FPGA, were enough to kick the fan up a couple of notches even with the top off.

I've got it measuring my GPSDO output and it seems to be pretty spot on for the specs (I though the GPSDO is not characterized or Cal'd, so it's unofficial), even with the top off the drift doesn't seem to be too much. I'm quite happy with it so far, will have to hook it up to USB and see if there's some new firmware and whatnot, then see how it triggers off other waves with the function gen - maybe

Fluke PM6690 12 digit/s frequency counter - Page 1

see how much the function gen jitters by piping the GPSDO into both of them.



Report to moderator PL Logged

Reply

Report to moderator 🏼 Logged

Quote

Say Thanks

http://www.medpants.com/ - W3BSN

The following users thanked this post: TiN, edavid, 0xfede

Re: Fluke PM6690 12 digit/s frequency

« Reply #1 on: October 08, 2016, 07:37:13 am »

# DimitriP

Super Contributor



Posts: 1059 Country: 🌉

"Best practices" are best not practiced.© Dimitri

🗆 TiN

Super Contributor



Re: Fluke PM6690 12 digit/s frequency counter
« Reply #2 on: October 08, 2016, 09:32:35 am »

Say Thanks Reply Quote

I was looking for CNT90 some time ago, but decided to skip. Ain't it 14 digit resolution though? Nice clean construction and fun to see impedance matching cutouts on ground plane on the bottom Report to moderator

... it also looks like your power supply caps woll need some attention ... sooner or later

If three 100 Ohm resistors are connected in parallel, and in series with a 200 Ohm resistor, how many resistors do you have?

YouTube | Metrology IRC Chat room | Live-cam | Share T&M documentation? Upload! No MB limit, firmwares, photos.

 $\bigotimes$ 

counter



DaJMasta	Re: Fluke PM6690 12 digit/s frequency counter « Reply #3 on: October 08, 2016, 03:38:55 pm »	Say Thanks	Reply	Quote
Posts: 1825 Country: 📟	The CNT90 and 91 are both 12 digit/s counters, but both have 14 digits long enough or when you're averaging a bunch of samples (the pic with r had been going for a bit).			
	That front cap does look a little suspect in the pic, but it seems less in pe angle? Anyways they're Nippon Chemi Cons and it's only 10, I at least h some life left in them!			
	Looking for the part number on the input C board, apparently this is an or (Phillips?) counter that actually did top out at 2.7 GHz. My guess is they previous generation and wanted to use them, but didn't have so many as the more recent documentation. Since it probably performs nearly like the option board, it probably just identifies as one of those in the firmware. actually be slightly different than just a rebrand.	had some left to make it an he Pendulum e	over from official Sk quivalent	the (U in 3GHz
	« Last Edit: October 08, 2016, 04:23:24 pm by DaJMasta »	Report to mo	lerator 🕅	- Logged
	http://www.medpants.com/ - W3BSN			
<b>bitseeker</b> Super Contributor	Re: Fluke PM6690 12 digit/s frequency counter « Reply #4 on: October 08, 2016, 05:28:03 pm »	Say Thanks	Reply	Quote
	Aren't models with /AF or /AN suffixes often an indication that it's for the counter has an NSN: <a href="http://www.parttarget.com/6625-01-530-9444_66">http://www.parttarget.com/6625-01-530-9444_66</a> AN.html/-4ED76C21-2112-4800-AF96-895C96EA4505			
Posts: 8235 Country: 🔤	Perhaps that would account for the variations you see from normal SKU.			
Lots of engineer-tweakable parts inside!	Nice job with the fixes and lots of pictures. $   _{\underline{0}} $	Report to mod	derator り	Logged
	I ♥ <u>TEA</u> .			
BloodyCactus Frequent Contributor	Re: Fluke PM6690 12 digit/s frequency counter « Reply #5 on: January 20, 2017, 11:23:29 pm »	Say Thanks	Reply	Quote
*	I just picked one of these up, mine has a firmware of 1.21s dec 2007, an 2008, same options 10 C input too.	d timebase 03	0 from oct	ober
Posts: 480 Country: 🔤 🚑 🌏 🖵	Its a nice step up from my racal dana 1992.	Report to mo	derator 🕅	- Logged
	Aussie living in the USA			
DaJMasta Super Contributor	Re: Fluke PM6690 12 digit/s frequency counter « Reply #6 on: January 22, 2017, 07:21:56 am »	Say Thanks	Reply	Quote
Posts: 1825 Country: 🔤	I imagine it is! I wonder if there's a way to get firmware online from fluk shown anything, but I haven't actually tried contacting them.	ke, a basic sear	ch hasn't	
	Haven't had particular problems with my firmware, so there basn't been	a hia roacon ta	look	

Haven't had particular problems with my firmware, so there hasn't been a big reason to look.

I've done a bit of programming since the first post and the VISA drivers seem to work pretty well. The examples they provide in the programming manual use directional quotes which don't compile properly if just pasted into a code document, but it seems to respond fine to all the commands I've tried so far. I suppose it's to be expected, but it's nice to know it all works.

Report to moderator 🎙 Logged



BloodyC	actus
---------	-------



http://www.medpants.com/ - W3BSN Re: Fluke PM6690 12 digit/s frequency TiN Sav Thanks Reply Quote counter Super Contributor « Reply #7 on: January 22, 2017, 08:49:33 am » Quote from: BloodyCactus on January 20, 2017, 11:23:29 pm I just picked one of these up... Posts: 4125 Country: 🔤 Oh, that was you for 300\$ one lately. I wanted it , but forgot to bid .... 🗑 GAS outbreak xDevs.com/live - 24/7 lab prevented... 💨 feed Let's see some pics! 🚨 🌏 📿 Report to moderator 🏽 Logged YouTube | Metrology IRC Chat room | Live-cam | Share T&M documentation? Upload! No MB limit, firmwares, photos. The following users thanked this post: bg8up Re: Fluke PM6690 12 digit/s frequency raileon Say Thanks Reply Quote counter Supporter « Reply #8 on: January 22, 2017, 12:08:28 pm » Posts: 5 Quote from: DaJMasta on January 22, 2017, 07:21:56 am Country: 🛄 🚨 🖓 I imagine it is! I wonder if there's a way to get firmware online from fluke, a basic search hasn't shown anything, but I haven't actually tried contacting them. The Spectracom CNT-9X v1.28 update worked just fine on my PM6690. https://spectracom.com/get-help/product-software Check the doc file in the zip. The Fluke PM6690 is listed as a supported product. Report to moderator HL Logged Re: Fluke PM6690 12 digit/s frequency BloodyCactus Say Thanks Reply Quote counter Frequent Contributor « Reply #9 on: January 22, 2017, 03:44:50 pm » Quote from: raileon on January 22, 2017, 12:08:28 pm Quote from: DaJMasta on January 22, 2017, 07:21:56 am Posts: 480 Country: 🛄 I imagine it is! I wonder if there's a way to get firmware online from fluke, a basic search hasn't shown anything, 🔒 🌏 📿 but I haven't actually tried contacting them. The Spectracom CNT-9X v1.28 update worked just fine on my PM6690. https://spectracom.com/get-help/product-software Check the doc file in the zip. The Fluke PM6690 is listed as a supported product. cool! @TiN not much difference inside from the above pics

I think, more pins on the prescaler connector



different OCXO. MV197. I believe the upgrade is MV209



Report to moderator Degged

-- Aussie living in the USA --

Re: Fluke PM6690 12 digit/s frequency counter	Say Thanks	Reply
« Reply #10 on: January 23, 2017, 07:57:10 pm »		

Well after a hair-raising 15 minutes, my 6690 is also running the 1.28 firmware.

Went through the normal update procedure, found the instrument and firmware just fine, clicked the button. Loaded onto the unit, updated the unit.... at about 85% of the progress bar it hung and the screen went from the normal updating screen to the center saying "firmware updating" but the animated icon stopped and the outside of the screen looked like the normal UI....

Gave it like 15 minutes and no progress, the updater had also hung. Powering down the unit from the front wasn't responsive, removing the USB cable didn't make it responsive... had to pull the plug. Plugged it back in and it auto-ons, plugged the USB back in.... normal UI loads, and when the USB reconnects, the updater says it finished properly.

Well the about screen confirms the new firmware and it's back to working as I expect.... so i guess it was actually successful  $\bigotimes$ 

DaJMasta
 Super Contributor

Posts: 1825 Country: 🔤

Country: 🔛

<u>\_</u>

http://www.medpants.com/ - W3BSN

BloodyCactus  Frequent Contributor	Re: Fluke PM6690 12 digit/s frequency counter « Reply #11 on: January 24, 2017, 12:56:28 am »	Say Thanks	Reply	Quote
Posts: 480	does the model retain its identification in the about as a FLUKE PM6690 $\circ$	or is it now a Cl Report to mod		- Logged
Country: 🔤	Aussie living in the USA			
DaJMasta Super Contributor	Re: Fluke PM6690 12 digit/s frequency counter « Reply #12 on: January 24, 2017, 01:47:43 am »	Say Thanks	Reply	Quote
Posts: 1825 Country:	Still IDs as a PM6690 in the menu and over USB.	Report to mod	lerator 🎦	Logged
	http://www.medpants.com/ - W3BSN			
BloodyCactus Frequent Contributor	Re: Fluke PM6690 12 digit/s frequency counter « Reply #13 on: January 24, 2017, 02:03:27 am »	Say Thanks	Reply	Quote
*	yeah I ran it, device rebooted and it shows updated to 1.28s. I am curre Internals command it suggested.	ntly running the	e Calibrate	9
Posts: 480 Country:		Report to mod	lerator 附	Logged
	Aussie living in the USA			
DaJMasta	Re: Fluke PM6690 12 digit/s frequency counter « Reply #14 on: April 20, 2017, 03:17:12 am »	Say Thanks	Reply	Quote
Posts: 1825	Finally got myself an RF generator with a good bit of bandwidth so I deci	ided to check o	ut the	

Finally got myself an RF generator with a good bit of bandwidth so I decided to check out the performance of my 2.7GHz input C. At 0dBm it will go up to 3.067GHz, but at +10dBm, I get a cool 3.089GHz. Not bad for a 2.7GHz input.

Also from browsing around and looking at counters that are available, I think I can match the Tektronix MCA series counters to the CNT-90 (same as this one), and their FCA series is the CNT-91 based version with a 50ps timestamp resolution. In terms of commercial availability, it seems like this and Keysight's 50ps timestamp are second only to the Keysight 53230a counter - same 12 digits a second, but a 20ps timestamp resolution. I think I've gone far enough over the timenut threshold to drool over it, but at at least \$3000 used, it's not really on my radar 🥶



3.089GHz.jpg (201.83 kB, 1242x574 - viewed 722 times.)



http://www.medpants.com/ - W3BSN

Re: Fluke PM6690 12 digit/s frequency coromonadalix counter Super Contributor « Reply #15 on: April 20, 2017, 07:19:52 pm » Posts: 2195 lucky you Country: 🛃 🚨 📿 volvo\_nut\_v70 Ø Regular Contributor « Reply #16 on: May 16, 2017, 07:47:32 pm Posts: 54 Country: 🚺 <u>\_</u> Q FCA3020 and MCA 3000. to update the firmware..... The following users th **Re: Fluke PM6** DaJMasta counter Super Contributor « Reply #17 on: May 17, 2017, 03:52:29 am » 🚨 🎱 🖵 work on PM6690s. around it still populated. BloodyCact Frequent Contributor

Report to moderator 🏼 Hogged

Reply

Quote

Sav Thanks

eplv (	Quote	Modify	Remove
		lineally	
e	eply (	eply Quote	eply Quote Modify

Having just bought one of these guys I noticed that there is a calibration utility called for in the manual referenced as PM6690.zip. The kind folks at Fluke searched their basement and lo and behold they found it! This should also work on the Pendulum CNT-90, CNT-91, Tektronix FCA3000, FCA3001,

Unfortunately it's too big for adding as an attachment, so it's on KO4BB site:

http://www.ko4bb.com/getsimple/index.php?id=manuals&dir=07\_Recent\_Uploads

As a side note, it had no option C so I added a PM9624 clone off Ebay, seems to work fine! Still have

Anyone ever replace the STD timebase with an OCXO, if so which one did you use?

			٩
	Report to moderator	🎝 69.31.1	84.230
hanked this post: bitseeker			
6690 12 digit/s frequency	Say Thanks	Reply	Quote
17 2017 02 52 20			

I know there's a PM66XX compatible OXCO upgrade available on ebay, I believe Dave's got a video of putting one in a PM6685 or something similar, and I think the header in the space next to the power supply would be it, though in my counter it was directly populated on the board. It's supposed to

Since that's the case, though, You may be able to just drop in an OXCO with a compatible pinout directly into the board, it looks like the upgrade modules don't have much else on the board besides the oscillator, but it would be work at least looking over the board to make sure yours has the parts

	Report to mo	derator
http://www.medpants.com/ - W3BSN		
Re: Fluke PM6690 12 digit/s frequency counter	Say Thanks	Reply
« <b>Reply #18 on:</b> May 17, 2017, 12:25:44 pm »		
	ement would be. Im no	t sure if tł
mine is soldered directly to the board, I worked out what replac is a header there or not (I didnt see one when I looked, from m to upgrade to OCXO. I just plug my rubidium source into it.		209 would
is a header there or not (I didnt see one when I looked, from m		PLa
is a header there or not (I didnt see one when I looked, from m	emory). I think a MV2	_
is a header there or not (I didnt see one when I looked, from m to upgrade to OCXO. I just plug my rubidium source into it.	emory). I think a MV2	_

Posts: 1825 Country: 🔤



🗆 Jörg

Regular Contributor



### Fluke PM6690 12 digit/s frequency counter - Page 1

undo that. The programmer manual shows no command to write the IDN. But somehow it should work. The utility has done it without prior notice.

Report to moderator Logged

Re: Fluke PM6690 12 digit/s frequency picitup Sav Thanks Reply Quote counter Regular Contributor « Reply #20 on: April 13, 2018, 10:31:12 am » Posts: 240 Hi All Country: 🔡 <u>\_</u> Q I've just bought a Pendulum CNT-90 but I can't seem to get it to work as expected. I'm inputting a 10MHz square wave @280mv pp from CH1 on my Siglent SDG1025 which is clocked by my BG7TBL gpsdo into the 10Mhz Ext Ref input. The display shows EXT ref to show it has accepted the signal. The I connected CH2 of my sig Gen to Input A on the CNT-90 and supplied a 10MHz sine wave at 5v. The issue is that whatever gate speed/resolution I choose, the last couple of digits on the CNT-90 dance around by about 20 counts. I had assumed that if the extref is essentially the same clock, the display should be crack on and the display would be. for example, 10.000 000 000 000 but even on faster gate times like 100mS, the last couple if digits dance around, effectively showing more error for faster gate times. I've played around with different voltage levels for ext ref and sine/square and while these do make a small difference, the display doesn't zero. Am I missing something here? Thanks Steve Report to moderator ELogged If you know what you're doing, then you're not learning anything. Re: Fluke PM6690 12 digit/s frequency  $\bigotimes$ Sav Thanks Reply Quote counter « Reply #21 on: April 13, 2018, 10:33:31 am » Oh, I forgot to say, performing the same test on my TF930 with 100 second gate/10 digits, the display is zeroed as expected, eg: 💄 📿 10.00000000 And is rock solid. Report to moderator HLogged If you know what you're doing, then you're not learning anything. Re: Fluke PM6690 12 digit/s frequency IJ Say Thanks Reply Quote counter « Reply #22 on: April 13, 2018, 05:48:42 pm » Quote from: picitup on April 13, 2018, 10:31:12 am Hi All I've just bought a Pendulum CNT-90 but I can't seem to get it to work as expected. I'm inputting a 10MHz square wave @280mv pp from CH1 on my Siglent SDG1025 which is clocked by my BG7TBL gpsdo into the 10Mhz Ext Ref input. The display shows EXT ref to show it has accepted the signal. The I connected CH2 of my sig Gen to Input A on the CNT-90 and supplied a 10MHz sine wave at 5v. The issue is that whatever gate speed/resolution I choose, the last couple of digits on the CNT-90 dance around by about 20 counts. I had assumed that if the extref is essentially the same clock, the display should be crack on and the display would be. for example, 10.000 000 000 000 but even on faster gate times like 100mS, the last couple if digits dance around, effectively showing more error for faster gate times. I've played around with different voltage levels for ext ref and sine/square and while these do make a small difference, the display doesn't zero. Am I missing something here? Thanks

picitup Regular Contributor Posts: 240 Country: 🔠

🗆 jpb Super Contributor Posts: 1651 Country: 🔡 🚨 📿

Steve

3/10/2020

I quickly did the experiment on my FCA3100 with a 10 second gate (to get enough digits) and it flips between 9.999999999etc and 10.00000etc: See the attached picture.

I did set the sine to only 500mV, perhaps 5V is a little high. *« Last Edit: January 12, 2019, 12:54:33 pm by jpb »* Report to moderator <sup>₽</sup>L Logged

Re: Fluke PM6690 12 digit/s frequency counter	Say Thanks	Reply	Quote
« Reply #23 on: April 13, 2018, 06:01:38 pm »			

When I extend the gate time to 100 secs to get 13 figures then on the first reading it is 9.999 999 999.

Your Siglent generator may not be as stable as my Agilent one - if you have a splitter you could use that instead (so it is exactly the same signal).

Also remember the TTi just does whole counts while the CNT-90 is interpolating - the TTi will ignore the noise until it gets as big as a whole count.

But even so, I'd expect your results to be a bit better than you describe.

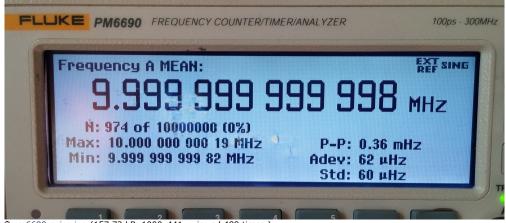
	Report to mou	erator	Logged
Re: Fluke PM6690 12 digit/s frequency counter « Reply #24 on: April 13, 2018, 08:58:22 pm »	Say Thanks	Reply	Quote

Peport to moderator 🎦 Logged

I think what you're probably seeing is actual noise in the measurement. Even when clocked from the same reference, that reference is used to control the PLL of an internal oscillator, so if it's averaging that at all or if the reaction time of the PLL isn't instant (and it isn't), there can be some noise that appears if the reference is changing at all (and even the OCXO in the BG7TBL does slightly - you can actually see shifts in the frequency with the DAC steps when measuring with this counter against a more stable reference). There's also potential for noise in the triggering mechanism, and then there's the fact that you simply can't see the detail you see as fluctuating on the TTI counter - 20 counts on 12 digits is well under the noise you'd be able to see on a 10 digit display, so while there is some inherent noise in the counter (and the data sheet specifies it at length), I think the noise you're seeing is actually a product of the test system.

Just took my PM6690, 1 second gate time, auto trigger, frequency measurement of one of the distribution amplifier outputs of my PRS10 rubidium reference which is disciplined to a GPS PPS signal, which another of the distribution amplifier outputs feeds the external reference, let the counter warm up for a bit, and took some measurements. In almost 1000 measurements, I'm seeing a peak to peak variation of less than 4 least significant digits at 12 digits per second, and an Allan deviation of 0.6 digits per second. That's 2 and 3 digits below the displayed least significant digit of the TTI counter, so of course you're not going to see them.

Then, to get your 12 digits on the TTI, it's averaging the counts over the whole time, so the displayed mean in the images I took is actually the same sort of measurement, again showing a smaller noise figure to the point of not being able to be measured by the TTI, 2 uHz out at a 10MHz frequency is  $2x10^{-13}$ ... 0.2 parts per trillion

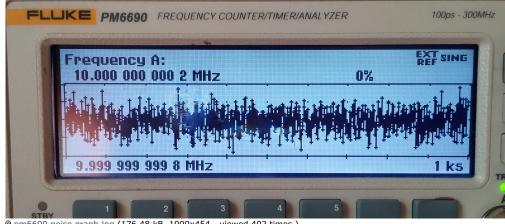


pm6690 noise.jpg (157.72 kB, 1000x441 - viewed 489 times.)

jpb
Super Contributor
Posts: 1651
Country:

DaJMasta
Super Contributor

Posts: 1825 Country: 🔤



pm6690 noise graph.jpg (176.48 kB, 1000x454 - viewed 402 times.)

« Last Edit: April 13, 2018, 09:06:11 pm by DaJMasta »	Report to mod	erator 🎘	Logged
http://www.medpants.com/ - W3BSN			
Re: Fluke PM6690 12 digit/s frequency counter « Reply #25 on: May 05, 2018, 01:47:55 pm »	Say Thanks	Reply	Quote


Hello everyone.

I made a similar observation with my TEK FCA3000.

There are differences in the measurement of smart frequency (Continius time stamping) and without this technique as a conventional start stop counter.

I did these tests with my HP Z3805A GPSDO. A 10 MHz output for external reference, the other as the DUT to the input A or B of the FCA3000 counter. I'll show a few images with sample time 1 sec, 2 sec, 5 sec and 100 seconds.

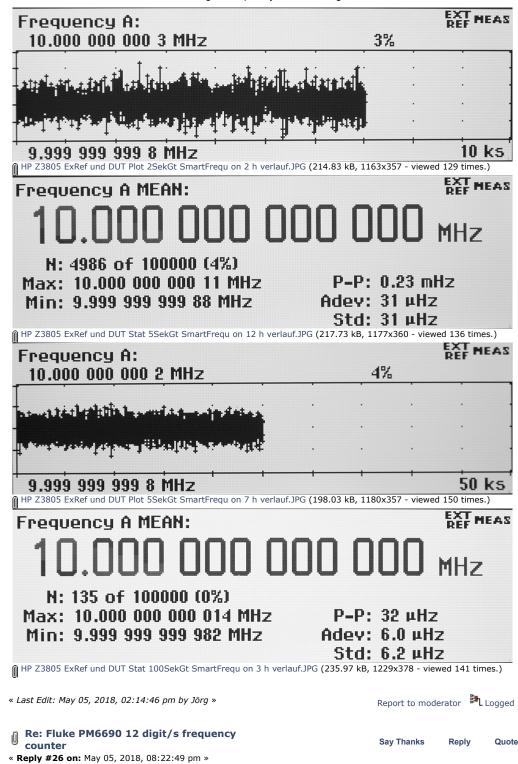
Averaged over the number of samples, a Sample time 5 seconds or more, show exactly 10 MHz at maximum resolution.



M HP Z3805 ExRef und DUT Stat 2SekGt SmartFrequ on 2 h verlauf.JPG (203.07 kB, 1146x351 - viewed 133 times.)



🗆 Jörg



🗆 Jörg

Regular Contributor



Hello jpb.

I post a picture from my counter with the three LEDs. There you can see the "trigger a " LED. I don't know if the LCD backlight shines through from behind. This is independent of what I set on the device. The behavior of the LCD is bad to describe. Everything looks right from the front. From the lateral angle it looks restless. A little as if horizontal, from bottom to top, strips of light go through.

Jörg



\_\_\_\_\_DSC1453.jpg (776.37 kB, 2513x1675 - viewed 201 times.)

Report to moderator Logged

Re: Fluke PM6690 12 digit/s frequency counter



« Reply #27 on: May 05, 2018, 09:24:12 pm »

Quote from: Jörg on May 05, 2018, 08:22:49 pm

#### Hello jpb.

I post a picture from my counter with the three LEDs. There you can see the "trigger a " LED. I don't know if the LCD backlight shines through from behind. This is independent of what I set on the device. The behavior of the LCD is bad to describe. Everything looks right from the front. From the lateral angle it looks restless. A little as if horizontal, from bottom to top, strips of light go through.

# Jörg

I've not noticed this before, and it doesn't worry me but when I disconnect so the trigger is off then there is a little light bleed so that the trigger looks faintly green as in the attached photo (similar to yours). I'm not sure why your gate light is on with no connection - we must have different settings - I've set mine to measure frequency back-to-back. « Last Edit: January 12, 2019, 12:52:56 pm by jpb » Report to moderator HL Logged The following users thanked this post: Jörg Re: Fluke PM6690 12 digit/s frequency coromonadalix Say Thanks Reply Quote counter « Reply #28 on: May 06, 2018, 03:48:55 am » backlight way to powerful maybe you could dim it a little 💮 mod the circuit ?? Report to moderator HL Logged Re: Fluke PM6690 12 digit/s frequency Say Thanks Reply Quote counter « Reply #29 on: May 06, 2018, 08:29:26 am » Quote from: coromonadalix on May 06, 2018, 03:48:55 am backlight way to powerful maybe you could dim it a little 🧐 mod the circuit ?? Yes, it is rather bright - I poked around the menus to see if it was adjustable and couldn't find any options. I'm a bit reluctant to poke around inside. The brightness doesn't bother me - it is not dazzling - the only concern would be the light burning out prematurely but presumably if there was such a problem with the design it would have emerged by now, it is not a particularly new counter and even in the Tek form it has been around for quite a few years. Report to moderator HL Logged Re: Fluke PM6690 12 digit/s frequency IJ Say Thanks Reply Quote counter « Reply #30 on: May 06, 2018, 10:30:21 am » Quote from: jpb on May 05, 2018, 09:24:12 pm Quote from: Jörg on May 05, 2018, 08:22:49 pm Hello jpb. I post a picture from my counter with the three LEDs. There you can see the "trigger a " LED. I don't know if the LCD backlight shines through from behind. This is independent of what I set on the device. The behavior of the LCD is bad to describe. Everything looks right from the front. From the lateral angle it looks restless. A little as if horizontal, from bottom to top, strips of light go through. Jörg I've not noticed this before, and it doesn't worry me but when I disconnect so the trigger is off then there is a little light bleed so that the trigger looks faintly green as in the attached photo (similar to yours). I'm not sure why your gate light is on with no connection - we must have different settings - I've set mine to measure frequency back-to-back. Hello jpb and thank you for your help. I see on your picture the easy rest light of "Trigger A" LED is obviously normal. To the time lights up the trigger LED, without a signal at the input. Depends on if I activate the channel A or B from the menu. It was on my last photo not so. I don't know why.

> Unfortunately, "Back to back" is a mode that is available only at the FCA3100 but not at the FCA3000. The "Gate" LED lights on without a signal, if "Smart Frequency" is active to "ON" or "AUTO" mode. If I press the "HOLD" button, the "GATE" LED goes out.

> If you "Smart Frequency" switches "AUTO" and is under 200 ms measuring time, the device work as a

Super Contributor 

Posts: 2195 Country: 🚨 📿

🗆 jpb

Super Contributor Posts: 1651 Country: 🔡 🚨 📿

🗆 Jöra

Regular Contributor

Posts: 70 Country: 💻 🚨 📿

conventional start-stop counter.

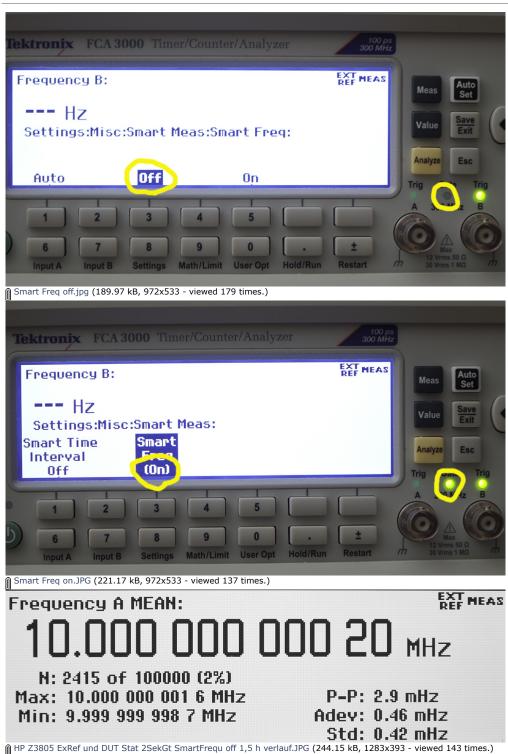
If "Smart Frequency" is set to "AUTO" and measuring time is 200 ms or more, the device works as continuous timestamping counter with linear regression.

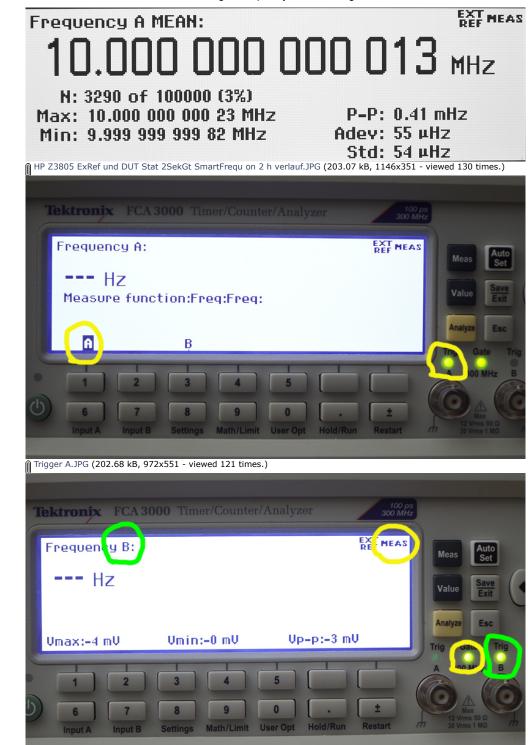
When measuring times above 2 seconds, the device can operate only in the continuous timestamping mode.

The measurement results with and without "smart frequency" will differ slightly. To show I two statistical evaluations of the FCA3000 at 2 seconds measuring time per sample.

I'm sorry if my English reads slightly strangely. I gotta help me with a translation software.

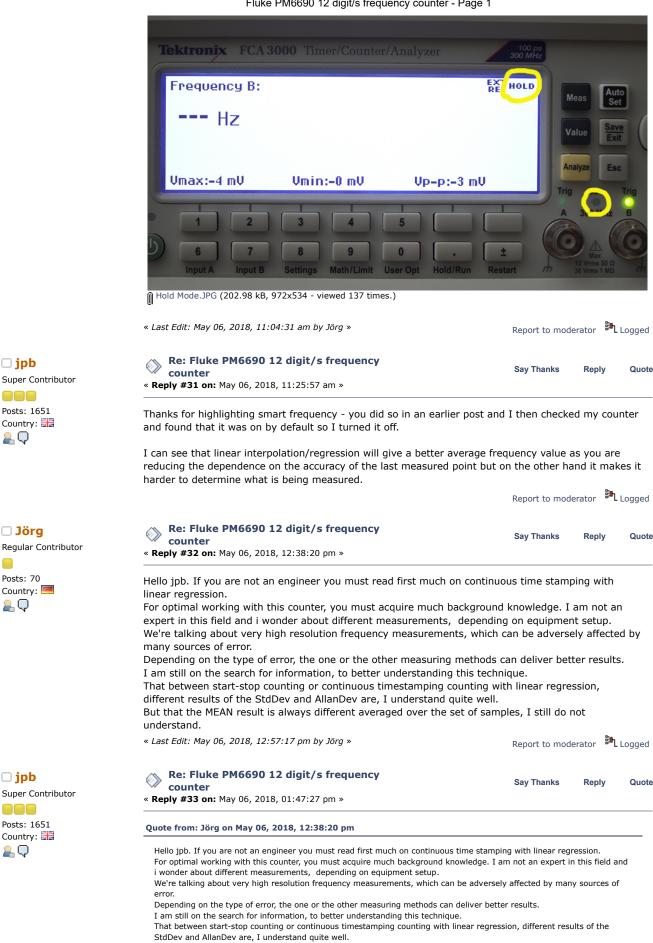
Jörg





Trigger B Meas.JPG (200.66 kB, 972x536 - viewed 127 times.)

Fluke PM6690 12 digit/s frequency counter - Page 1



But that the MEAN result is always different averaged over the set of samples, I still do not understand.

I am an engineer by background, though I now work in software, and have done quite a lot of work in the past on curve fitting to measured data.

□ jpb Super Contributor Posts: 1651 Country: 🚟 🚨 📿

🗆 Jöra

Posts: 70

🚨 🖓

Country: 💻

🗆 jpb Super Contributor Posts: 1651 Country: 🚟 <u>\_</u>Q

I think the difference is nothing to do with the source of noise but simply in the way the data is handled. If you have n points going from t1 to tn say, then the standard counter mode will treat this as (n-1) cycles in (tn-t1) seconds or a frequency of (n-1)/(tn-t1). In the linear regression mode the counter fits a least-squares (I'd guess) straight line to the data which may not exactly go through any of the points. The frequency is then the slope of the fitted line.

If you're looking for the best average frequency and assume that the points are all equally noisy then the slope is probably better - the variance in the slope is less than that of the difference in end points. For analysing the data further with ADEV I would guess that you probably want the actual phase measurements since different time periods are used when working on the same data - also some points may be glitches (outliers) and it is probably better to simply remove them rather than allow them to affect the measurements.

I think it is similar to the arguments that photographers have about jpeg and RAW camera data. The jpegs look good straight out of the camera but serious photographers want to work on the RAW data rather than lose information.

I would recommend Bob Riley's web site and in particular his book (available as a free pdf report) and his software Stable 32 which is now also free.

http://www.wriley.com/

http://www.stable32.com/Handbook.pdf

Report to moderator Dogged Re: Fluke PM6690 12 digit/s frequency Say Thanks Quote Reply counter « Reply #34 on: May 06, 2018, 06:44:17 pm » Quote from: jpb on May 06, 2018, 08:29:26 am Quote from: coromonadalix on May 06, 2018, 03:48:55 am backlight way to powerful maybe you could dim it a little 🤨 mod the circuit ?? Yes, it is rather bright - I poked around the menus to see if it was adjustable and couldn't find any options. I'm a bit reluctant to poke around inside. The brightness doesn't bother me - it is not dazzling - the only concern would be the light burning out prematurely but presumably if there was such a problem with the design it would have emerged by now, it is not a particularly new counter and even in the Tek form it has been around for quite a few years. I've now done the unthinkable and actually looked at the manual! The LCD screen contrast can be adjusted using the up and down arrows when there is no input expected. It is not the same as brightness but it does allow some adjustment. Interestingly the screen inverts at one extreme and then I noticed that the screen inverts anyway (white on black) when viewed from an angle (polarisation I suppose). Report to moderator HL Logged The following users thanked this post: Jörg Re: Fluke PM6690 12 digit/s frequency Say Thanks Quote Reply counter « Reply #35 on: May 07, 2018, 08:52:03 pm » Quote from: jpb on May 06, 2018, 06:44:17 pm Quote from: jpb on May 06, 2018, 08:29:26 am Quote from: coromonadalix on May 06, 2018, 03:48:55 am backlight way to powerful maybe you could dim it a little 🤨 mod the circuit ?? Yes, it is rather bright - I poked around the menus to see if it was adjustable and couldn't find any options. I'm a bit reluctant to poke around inside. The brightness doesn't bother me - it is not dazzling - the only concern would be the light burning out prematurely but presumably if there was such a problem with the design it would have emerged by now, it is not a particularly new counter and even in the Tek form it has been around for quite a few years. I've now done the unthinkable and actually looked at the manual! The LCD screen contrast can be adjusted using the up and down arrows when there is no input expected. It is not the same as brightness but it does allow some adjustment. Interestingly the screen inverts at one extreme and then I noticed that the screen inverts anyway (white on black) when viewed from an angle (polarisation I suppose).

Thank you for the information with the arrow keys. However as you already written, results in hardly any practical benefit. When the darker adjust the LCD is very cloudy. Not nice. I have a guess that



🗆 Jörg

Posts: 70

Country: 💻 <u>\_</u> Q

Regular Contributor

#### Fluke PM6690 12 digit/s frequency counter - Page 1

the backlight of the LCD's is regulated with PWM or so . The technique seems to be somewhat unstable in my FCA3000.

It's good that you're an engineer. I think I may need your help to the understanding of the FCA. Many greetings. Jörg

	Report to moderate	r 🎝	Logged
Re: Fluke PM6690 12 digit/s frequency counter eply #36 on: May 12, 2018, 09:35:16 am »	Say Thanks Ro	eply	Quote

Quote from: picitup on April 13, 2018, 10:31:12 am

Hi All

« Reply #36 on: May 12, 2018, 09:

I've just bought a Pendulum CNT-90 but I can't seem to get it to work as expected. I'm inputting a 10MHz square wave @280mv pp from CH1 on my Siglent SDG1025 which is clocked by my BG7TBL qpsdo into the 10Mhz Ext Ref input. The display shows EXT ref to show it has accepted the signal.

The I connected CH2 of my sig Gen to Input A on the CNT-90 and supplied a 10MHz sine wave at 5v.

The issue is that whatever gate speed/resolution I choose, the last couple of digits on the CNT-90 dance around by about 20 counts. I had assumed that if the extref is essentially the same clock, the display should be crack on and the display would be. for example, 10.000 000 000 000 but even on faster gate times like 100mS, the last couple if digits dance around, effectively showing more error for faster gate times.

I've played around with different voltage levels for ext ref and sine/square and while these do make a small difference, the display doesn't zero.

Am I missing something here?

Thanks

Steve

This question also concerns me.

I use an external 10 MHz source and divide the signal, once on the external reference input and once on the measuring input of the Tek FCA 3000 (aka Fluke PM 6690/Spectracom CNT 90)

If I collect measured values over a longer period of time (in this example, 1 second gate time, n = 1500 samples, Trigger "MANUAL) and the mean value I expect exactly 10 MHz, possibly also +/-2 on the LSD.

In my guess I assume that sources of error such as jitter of the 10 HHz source, trigger errors of the counter or other noise have random properties.

This should exclude the fact, that the same deviation is always measured.

But no matter what 10 MHz source I'm trying to do, the FCA 3000 always measures something too high in this configuration.

I'm not sure if I have a mental error or if the counter has a systematic measurement error. I can't find a good explanation for that.

The question is also, which measurement is correct?

The pictures in the Appendix show the statistics with smart frequency activated and below without smart frequency.

With smart frequency, as a continious time stamping counter and linear regression, the error is of course further shifted into the area of some uHz.

But the reading is always slightly higher than 10 MHz. I have repeated this process often. I have never seen a mean value below 10 MHz.

However, this should be the case for random errors. Or??

Perhaps the experts here in the forum can explain this well.

Jörg



HP Z 3805A as extRef and DUT smart Freq on\_1 Sec GateTime Stat.JPG (130.81 kB, 830x250 - viewed 122 times.)

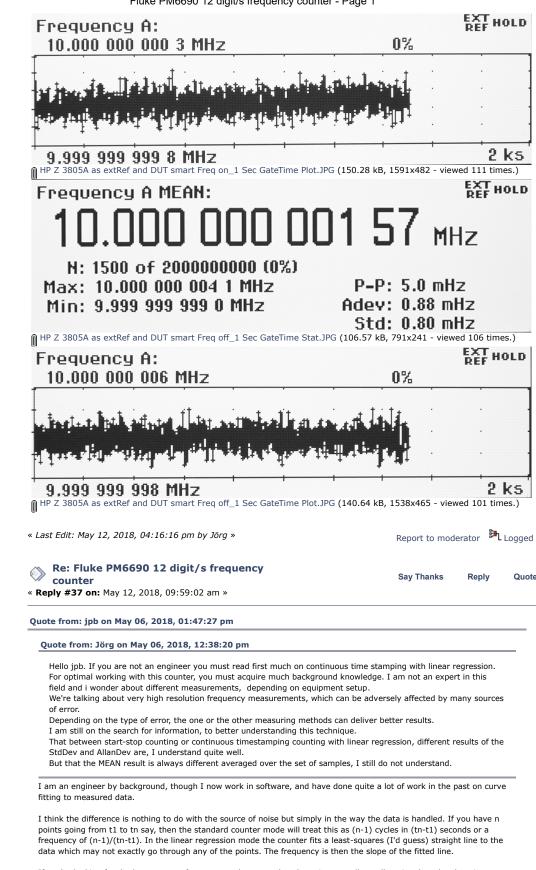
🗆 Jörg

Posts: 70

🚨 📿

Country: 💻

Regular Contributor



If you're looking for the best average frequency and assume that the points are all equally noisy then the slope is probably better - the variance in the slope is less than that of the difference in end points. For analysing the data further with ADEV I would guess that you probably want the actual phase measurements since different time periods are used when working on the same data - also some points may be glitches (outliers) and it is probably better to simply remove them rather than allow them to affect the measurements.

I think it is similar to the arguments that photographers have about jpeg and RAW camera data. The jpegs look good straight out of the camera but serious photographers want to work on the RAW data rather than lose information.

I would recommend Bob Riley's web site and in particular his book (available as a free pdf report) and his software Stable 32 which is now also free.

http://www.wriley.com/

http://www.stable32.com/Handbook.pdf

# Hello jpb.

How did you import the data from your TEK FCA 3100 in the Stable32 software.

Thanks Jörg

	Thanks Jörg					
		Report to mod	lerator 🏪	L Logged		
🗆 jpb	🔊 Re: Fluke PM6690 12 digit/s frequency	One Thereby	Daula	0		
Super Contributor	counter « Reply #38 on: May 12, 2018, 10:52:31 am »	Say Thanks	Reply	Quote		
Posts: 1651	Quote from: Jörg on May 12, 2018, 09:59:02 am					
Country: 🚟						
<b>₽</b> . <b>Q</b>	Hello jpb.					
	How did you import the data from your TEK FCA 3100 in the Stable32 software.					
	Thanks Jörg					
	I've only recently downloaded the Stable32 software - I've not had tim my understanding is that the format is just text files. (I looked at the s the time it was around \$300 and I couldn't justify spending that for ho since last December.) Getting data out of the counter requires the use of remote control I thi but again I've read how to do it but have not yet had a chance to do it the counter do the work).	software a few yea bby use, it has or ink, e.g. via the U	ars back l nly been f ISB or GP	but at ree IB		
	I'll try to set up my counter to measure its own reference and see wha	It I get to compar	e with yo	ur		
	results.	Report to mod	orator 🇗	lloggod		
		Report to mod		LUggeu		
Dirg Regular Contributor Posts: 70 Country:	Re: Fluke PM6690 12 digit/s frequency counter « Reply #39 on: May 12, 2018, 11:04:04 am »	Say Thanks	Reply	Quote		
	Hello jpb. Thank you for your help. Please note, BtB is not possible with the FCA3000. Please disable this function when your FCA 3100 for the comparison of the measured values.					
	I was also able to determine the influence of the trigger mode. With the trigger mode "Auto" the count error is slightly lower, but the worse. If you then set the trigger to "manual" mode, the count error is slightly stability at ADev is slightly better.			-		
	Thanks Jörg. « Last Edit: May 12, 2018, 03:41:18 pm by Jörg »	Report to mod	lerator 🖁	L Logged		
<b>jpb</b> Super Contributor	Re: Fluke PM6690 12 digit/s frequency counter	Say Thanks	Reply	Quote		
	« <b>Reply #40 on:</b> May 12, 2018, 06:01:19 pm »					
Posts: 1651 Country:	Quote from: Jörg on May 12, 2018, 11:04:04 am					
<b>₽</b> Q́	Hello jpb. Thank you for your help. Please note, BtB is not possible with the FCA3000 Please disable this function when your FCA 3100 for the comparison of the measured					
	I was also able to determine the influence of the trigger mode. With the trigger mode "Auto" the count error is slightly lower, but the short-term sta If you then set the trigger to "manual" mode, the count error is slightly higher and th slightly better.					
	Thanks Jörg.					

I have done two measurements. First is back-to-back to show that this goes nicely to zero. The second (which I've not kept running very long) is normal frequency which shows the effect that you've Jörg
 Regular Contributor

Posts: 70

💄 🖵

Country: 💻

noted - it is too large.

My best guess is that this is a resolution rounding error. The gate time I set was 1 second with clever frequency stuff turned off. The resolution of the counter I think is around 30 psecs (the resolution it stores data to) - the one off accuracy on my counter is 50 psecs and yours is 100 psecs but I think both only store digits down to 30 psecs. (I may be wrong on this but I remember reading it somewhere in the documentation.)

For a 1 second gate with 1 least-significant-digit being out at the start and end then this would amount to the period being  $60 \times 10^{-12}$  low with the frequency being roughly  $60\times10^{-12}$  or  $6\times10^{-11}$  too high (for such very small delta  $(1 - delta)^{-1} = 1 + delta$ ). This seems to be consistent with the error shown and if it was rounding it would always go the same way on repeated measurements so shows up in the mean.

With back-to-back the error or rounding only occurs at the start and end of the whole measurement so becomes say 60 psecs in several hours which is insignificant.

Back to back measurements are certainly a good thing to do and even my cheap TTi 930 counter does them though it doesn't interpolate at all.

« Last Edit: January 12, 2019, 12:52:33 pm by jpb »

Report to moderator HL Logged

The following users thanked this post: Jörg

Re: Fluke PM6690 12 digit/s frequency counter	Say Thanks	Reply	Quote
« Reply #41 on: May 13, 2018, 10:13:25 am »			

Hello JPB. Thank you for your nice post. Maybe I have something interesting for you. It is also interesting to note the influence of the trigger mode on the last digits of the measurement result.

With trigger mode ' auto ', the measurement result and the Allan Deviation is slightly higher than in the manual mode.

This is also a factor to consider when measuring at maximum resolution. For relatively stable signals from good OCXO, the "manual" mode is probably better.

I think your good explanation, describes ' continuous timestamping ' with regression, in the menu as ' smart frequency '.

BtB (back to back), in your FCA 3100 and also in the CNT91, indicates "zero dead-time ". Probably implemented according to a single-shot principle.

If I have seen this correctly in the user manual for the FCA3100, you can select BtB when pressing the 'Meas' button. Independent of "smart frequency" Function, if you like. .

Although in the literature, continuous timestamping and zero-dead time are always described in combination, but the manufacturer has separated these functions at FCA3000 and FCA3100 (CNT90 and CNT91).

With the less expensive models of Tektronix, Pendulum and Fluke, you can only switch to continuous timestamping with regression.

I have found some publications about continuous timestamping and I give them in the appendix. Maybe you don't know them and can use them.

#### Jörg

« Last Edit: May 13, 2018, 11:	:00:50 am by Jörg »	Report to moderator	👪 Logged
High Accurate Time Stampi	estamping article.pdf (311.85 kB - downloaded 98 t ing by Frequency and Phase Estimation.pdf (266.1 ik Time Stamping Linear Reession.pdf (537 kB - do	9 kB - downloaded 54 times.)	

jpb
Super Contributor
Posts: 1651
Country:

## Hi Jörg,

« Reply #42 on: May 15, 2018, 04:19:13 pm »

Thanks for the post and links. I've come across a couple of them before (there is also a Tektronix one around) but not the middle one.

I did an experiment to see if the offset was entirely quantization error or not by deliberately introducing some random noise. It does reduce the frequency error but not as much as I'd hope so I think that there is some intrinsic issue with the way the counter rounds or interpolates but it is not large.

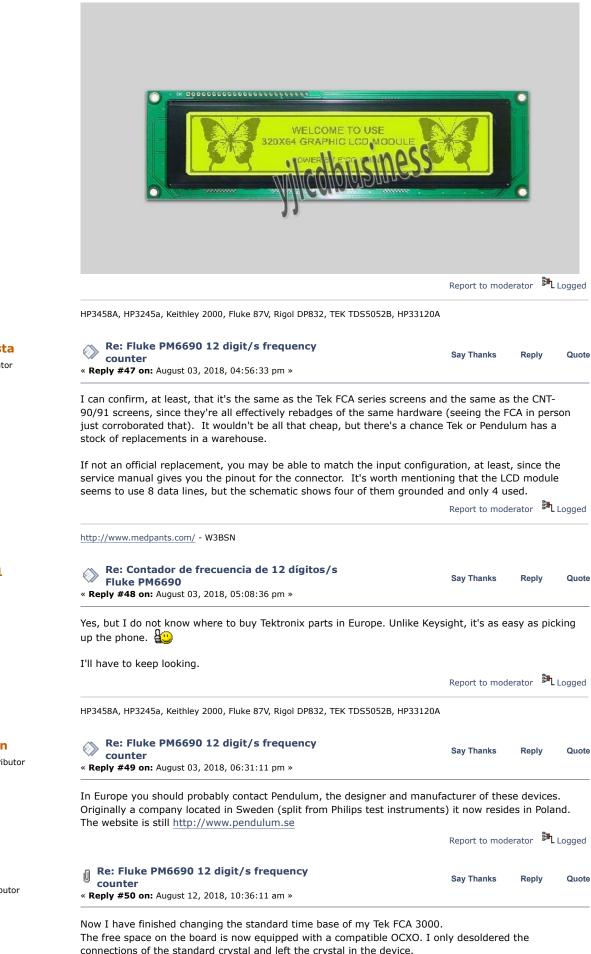
Attached are photos showing frequency measurement from my generator locked to the counter reference output (which in turn is locked to my GPSDO). Adding random noise frequency modulation reduces the error in the mean frequency by about 1/3rd.

Fluke PM6690 12 digit/s frequency counter - Page 1

Deport to	moderator	計	laggad

	« Last Edit: January 12, 2019, 12:52:12 pm by jpb »	Report to mod	erator 🖁	Logged
Jörg Regular Contributor	Re: Fluke PM6690 12 digit/s frequency counter « Reply #43 on: May 16, 2018, 06:06:44 pm »	Say Thanks	Reply	Quote
Posts: 70 Country: 💻	Hi jpb.			
	As you can see again, high resolution does not always mean highest accur remains a device with real 12 digit/second.	racy. The mete	r always	
	Based on your assumption of rounding errors, I have played around with	different gate t	imes.	
	I think there is a mathematical correlation between the TimeBase and the	GateTime.		
	With the "Smart frequency" function on, trigger "Manual", 10 MHz GPSDC time on input B of the counter, i have observed the following:	) as ext ref an	d at the s	ame
	Measuring times 200 mS, 400 mS, 2 sec, 4 sec, 20 sec, 40 sec, 200 sec level of LSD with the slightest deviation.	. show the 10	MHz on th	ie
	The error in measurements without "Smart Frequency", could thus not eli	minated. "		
	The more you experiment with it, the more questions arise.			
	It is interesting how the Agilent 53200/53210 counter behave in this situa	ition.		
	Greeting. Jörg « Last Edit: May 16, 2018, 06:17:56 pm by Jörg »	Report to mod	erator 🏝	Logged
<b>klaus11</b> Supporter	Re: Contador de frecuencia de 12 dígitos/s Fluke PM6690 « Reply #44 on: August 03, 2018, 09:49:36 am »	Say Thanks	Reply	Quot
	Hi guys, I have a PM6690 unfortunately with the screen broken. Do you k where to get the screen?	now any inforr	nation on	
Posts: 156		Report to mod	erator 🎦	Logged
Country: 🗾00 🔒 🖵	HP3458A, HP3245a, Keithley 2000, Fluke 87V, Rigol DP832, TEK TDS5052B, HP33120A	A Contraction of the second seco		
<b>coromonadalix</b>	Re: Fluke PM6690 12 digit/s frequency counter « Reply #45 on: August 03, 2018, 10:37:11 am »	Say Thanks	Reply	Quot
Posts: 2195	Its an TM32097AGFG			
Country: 🛄	320x97 dots lcd stated in the service manual page 169, with 2 fpc 20 pin voltages to make it work 🧐 with led backlight.	ns headers, an	d many	
	Not sure it is easily replaceable, unless finding a donor 🌝			
	I think the Tektronix FCA3000, FCA3100, MCA3000 may have used the same the same the same the same the same transformation of the	ame lcd's, no Report to mod	Pla	
🗆 klaus11	Re: Fluke PM6690 12 digit/s frequency counter	Say Thanks	Reply	Quot

Posts: 156 Country: 💦00



For the correct function, the Fluke PM 6690 utility is required. With the software, the CPU is given the

DaJMasta Super Contributor Posts: 1825 Country:

Supporter

 $\langle 0 \rangle$ 

Posts: 156 Country: 🔊00 ዲ 🖵

glarsson
Frequent Contributor

Posts: 807
Country:

Jörg
Regular Contributor
Posts: 70
Country:

# Fluke PM6690 12 digit/s frequency counter - Page 1

instruction to switch from the standard TCXO to the OCXO.

The selected Timebase option 30 or 40 is then shown in the information display.

Next, with a suitable 10 MHz source you can make a factory calibration. The date is also shown in the information display.

However, the following must be considered for the owners of the Pendulum CNT or Tektronix FCA equivalent. The Fluke utility renames each device as Fluke PM 6690!!

This name is displayed on the information display and also on a PC when connected to a USB cable. Next, i exchange the cheap case fan and implement the prescaler PM 9624 clones from China.


Jörg



Tektronix FCA 3000 top all 50%.jpg (789.06 kB, 2527x1370 - viewed 198 times.)

jpb
Super Contributor

 Posts: 1651
Country:



Tektronix FCA 3000 ARM CPU.jpg (501 kB, 769x892 - viewed 197 times.)

	Report to moo	lerator 🖺	Logged
Re: Fluke PM6690 12 digit/s frequency counter	Say Thanks	Reply	Quo
Reply #51 on: August 12, 2018, 12:38:08 pm »			
Quote from: Jörg on August 12, 2018, 10:36:11 am			
Now I have finished changing the standard time base of my Tek FCA 3000.			
The free space on the board is now equipped with a compatible OCXO. I on	ly desoldered the connections o	f the standa	rd
crystal and left the crystal in the device.			
For the correct function, the Fluke PM 6690 utility is required. With the soft from the standard TCXO to the OCXO.	ware, the CPU is given the instr	uction to swi	itch
The selected Timebase option 30 or 40 is then shown in the information dis	play.		
Next, with a suitable 10 MHz source you can make a factory calibration. The	e date is also shown in the infor	mation displ	ay.
However, the following must be considered for the owners of the Pendulum	CNT or Tektronix FCA equivaler	t. The Fluke	9
utility renames each device as Fluke PM 6690!!			
This name is displayed on the information display and also on a PC when co	magneted to a LICD cable		
	nnecteu to a USB cable.		

Jörg

Interesting. My counter is out-of-warranty now so I may think about doing some improvements. I intend using an external reference (GPSDO or possibly Rubidium) so I'm not sure how much I'd gain from an OCXO except that the crystals in OCXOs tend to be higher quality.

The prescaler may be useful, at present I use my TTi counter for anything over 300MHz and below 3 GHz.

# Jörg Regular Contributor



Fluke PM6690 12 digit/s frequency counter - Page 1

'n	Re:	Fluke	PM6690	12	digit/	s fr	requency
0	cou	nter					

« Reply #52 on: August 12, 2018, 03:46:46 pm »

Hi jpb. Of course, if you always use your counter with a good GPSDO as an external reference, you don't need to worry about the internal timebase.

I can also use a GPSDO. But I also need to be able to use the counter in other places.

For this purpose, I consider the default TCXO to be inappropriate in a device with this resolution. In a more serious scenario, this can only be appreciated.


The OCXO has the short-term stability at least a factor of 100 better than the TCXO.

Also provides a more predictable temperature stability. I like that.


Everyone needs to assess the benefits of this upgrade.

Homemade is the upgrade in any case cheaper than the original options from the manufacturer.

Meanwhile, the 2.7 GHz Prescaler has arrived from China. I tested it quickly. The Prescaler works in FCA 3000, but is shown as option 13 in the display.



Tektronix FCA 3000 Fluke PM 9624 Prescaler Klone Component Side .jpg (372.19 kB, 1254x694 - viewed 221 times.)



Tektronix FCA 3000 Fluke PM 9624.jpg (314.55 kB, 1254x734 - viewed 171 times.)

« Last Edit: September 08, 2018, 06:32:09 pm by Jörg »

Re: Fluke PM6690 12 digit/s frequency

« Reply #53 on: September 08, 2018, 06:42:14 pm »

Report to moderator 🖁 Logged

Reply

Quote

Say Thanks

🗆 Jörg

Regular Contributor



I quickly built an em-shield for the prescaler.

In the background you can also see the replacement for the simple fan.

counter



Tektronix FCA 3000 Fluke PM 9624 Shield 2 .jpg (294.08 kB, 1178x747 - viewed 184 times.)



Tektronix FCA 3000 Fluke PM 9624 Shield 1 .jpg (304.02 kB, 1254x740 - viewed 192 times.)

2122	Re: Fluke PM669 counter	90 12 digit/s fre	quency		Say Thanks	Reply	Qu
« Rep	ly #54 on: Septemb	er 13, 2018, 08:21:2	27 pm »				
I have	e noticed a weakn	ess of the China r	prescaler.				
		of the FET 1-4 bel		put, is sensitive v	when metal co	mes clos	e.
My El	MF Shield unfortur	nately has no bene	efit. The right sid	e of the counter l	housing is also	slightly	too
		hout input signal,	• •	•	rnating, rando	om readin	igs.
	5	he Prescaler, the f	. , . ,				
Howe	ver, this behavior	has no negative e	effect on the accu		surement.		
		ast the measurem	ent only up to 79	R MH7			
		est the measurem	ient only up to 78	3 MHz.			1.
		est the measurem	ient only up to 78	3 MHz.	Report to mod	erator 뛂	<b>L</b> Logge
At the	e moment, I can t	est the measurem <b>90 12 digit/s fre</b>		3 MHz.			<b>L</b> Logge
At the	e moment, I can t			3 MHz.	Report to mod Say Thanks	erator 🖁	L Logg Qւ

🗆 Jörg

Regular Contributor
Posts: 70
Country:

DaJMasta Super Contributor Posts: 1825 Country:

2. 🖓 🖓

🗆 Jörg Regular Contributor

Posts: 70

 $\mathbb{Q} \mathbb{Q}$ 

Country: 💻

Actually, it may be worth checking the grounding of the chassis. It could be that the chassis ground isn't great, and it's picking up some ambient RF field that's influencing the gain stages early on in the circuit. Could be tricky to troubleshoot, though.

Report to moderator HL Logged

http://www.medpants.com/ - W3BSN

Re: Fluke PM6690 12 digit/s frequency counter	Say Thanks	Reply	Quote
« Reply #56 on: September 15, 2018, 08:11:42 am »			

That's a good question.

> The behavior is also shown when the SMB to N connector cable is not plugged into the prescaler.

> The data on the display is similar if you connect an unshielded cable to input A or B.

> If you are very close to the area with your finger or metal (1-2 mm), data up to 230 MHz will be displayed.


If you are farther away (10-15 mm), the display shows about 30-80 Hz.

> The shield I built is made of copper-coated PCB material with good contact to the equipment

ground.

I just didn't have a better material.

It could be that the original prescaler has a slightly different design.



M 9624 Prescaler Klone .jpg (759.72 kB, 2144x687 - viewed 215 times.)

« Last Edit: September 15, 2018, 04:00:24 pm by Jörg »	Report to mode	erator 🎦	Logged
Re: Fluke PM6690 12 digit/s frequency counter « Reply #57 on: February 21, 2020, 09:06:52 am »	Say Thanks	Reply	Quote

Iittle.tesla

Contributor Posts: 12 Country: 🛄 

《》 « Rej	Re: Fluke PM6690 12 digit/s frequency counter ply #57 on: February 21, 2020, 09:06:52 am »	Say Thanks	Reply	Qu
Hello	р,			
rena Use	rding the Fluke Utility which renames the counter to FLUKE / PM6690, me it back. this commands with a generic GPIB Utility or even using the FLUKE Util < for me:			
SYS	T:INST:TYPE:HEMLIGKO 'CNT-90' T:INST:MAN:HEMLIGKO 'PENDULUM' s already correct on my device): SYST:MOD:HEMLIGKO CNT90			
Bonı	us commands (not tested):			
Char Char	nge SN to 123456: SYST:SNUM:HEMLIGKO 123456 nge Timebase to Standard: :SYST:INST:TBAS:HEMLIGKO STANDARD nge Timebase to OPT30: :SYST:INST:TBAS:HEMLIGKO OCXO30 nge Timebase to OPT30: :SYST:INST:TBAS:HEMLIGKO OCXO40			
Rega Dim	•			
	The 8GHz option from <a href="https://cojotech.com/">https://cojotech.com/</a> works very well with the C at Edit: February 22, 2020, 03:36:29 pm by little.tesla >>	CNT-90. Report to mode	erator	🏝 Logg
The	following users thanked this post: kado, klaus11, Theboel, YetAnotherTechie			

Report to moderator PL Logged

Micke

Re: Fluke PM6690 12 digit/s frequency counter

Say Thanks Reply Quote 3/10/2020

20	Fluke PM6690 12 digit/s frequency counter - Pag	le 1
Contributor Posts: 47	« Reply #58 on: February 21, 2020, 09:46:05 pm »	
Country: 🔚 🚑 🖂 ᡇ	I wonder, can it be a coincidence, or a software engineer had some f Since the counter is made in Sweden and HEMLIGKO (if you divide it	
	Cow" in Swedish 🛛 😼	Report to moderator 🖁 Logged
	The following users thanked this post: little.tesla	
DaJMasta	Re: Fluke PM6690 12 digit/s frequency counter « Reply #59 on: February 21, 2020, 09:47:01 pm »	Say Thanks Reply Quote
Posts: 1825 Country: 🍱	Has got to be, the secret cow level unlock code! 😁	Report to moderator 🖁 Logged
	http://www.medpants.com/ - W3BSN	
Pages: 1 2 3 [ <b>All</b> ] Go Up	REPLY NOTIFY MARK UNREAD	SEND THIS TOPIC PRINT SEARCH « previous next
Share me		
	<sup>digg</sup> 📑 🖊 🖶 뎍 😤 🔽	
	Forum » Products » Test Equipment » Fluke PM6690 12 digit/s frequency counter	
LINK TO CALENDAR		Jump to: => Test Equipment ▼ gc
Quick Reply		
	BUDGET MULTIMETERS !! ANENG, UNI-T and more	

SMF 2.0.15 | SMF © 2017, Simple Machines Simple Audio Video Embedder SMFAds for Free Forums XHTML RSS Mobile WAP2

EEVblog on Twitter

EEVblog on Facebook

EEVblog on Youtube

EEVblog Main Site