# Keysight Technologies L4433A Dual/Quad 4x8 Reed Matrix

**Data Sheet** 

- LXI compliance includes built-in Ethernet connectivity
- Fully-featured graphical web interface
- Dual 4x8, 8x8, or 4x162-wire configurations
- 64 2-wire or 128 1-wire cross points
- High speed reed relays
- Analog bus connection
- Relay counter
- ±150 V peak, 0.5 A switch, 1.5 A carry current
- Software drivers for most common programming environments





# 

# Introduction

# Dual/quad 4x8 Matrix offers high performance signal switching

The Keysight L4433A is a high-speed reed relay matrix that is LXI Class C compliant. With its small size and Ethernet connectivity, this matrix canbe placed wherever your application needs it.

The Keysight L4433A offers a flexible connection path between your device under test (DUT) and your test equipment, allowing different instruments to be connected to multiple points on your DUT at the same time. This instrument can be configured as a 2-wire or a 1-wire matrix, increasing the number of cross points. Multiple matrices can be combined through the analog buses connector to create a larger matrix.

Using this LXI instrument, you'll get all the benefits of an Ethernet connection, instrument web server, standard software drivers and more. The LXI standard is supported by multiple vendors, enabling lower cost of test with accelerated test integration and development.

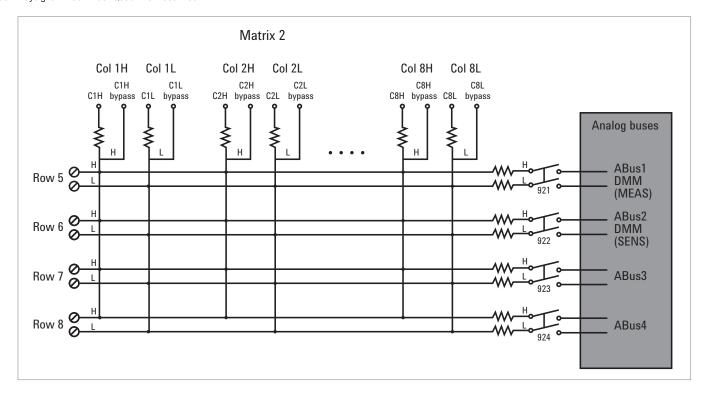


Figure 1. L4433A Dual/Quad 4 x 8 Real Matrix.

# Switch features for flexible and reliable connections

The L4433A features a full cross point matrix that allows you to connect any row to any column. This is a convenient way to connect multiple test instruments to multiple points on a DUT. With its high-speed reed relays you will get a fast response.

Each cross point in the matrix switch has two wires - high and low - for the measurement. Or, if you prefer, you can configure the L4433A as a single wire matrix, increasing the number of cross points to 128. The L4433A also has in-rush resistors on each column for added protection. Expand your matrix using the analog bus connector to create a larger matrix, or easily connect to an external measurement device like a DMM.

The sequence feature defines switch closures and controls and can be used to easily change to different switch setups. Simply assign a sequence,

give it a name and then execute it with the custom name you created.

External trigger capabilities make it easy for you to time and synchronize switch closures and openings.

The L4433A also includes a relay counter to monitor and help you determine when relays are nearing their end of life.

# Easily route signals to an external DMM

The L4433A switches support signals up to ±150 V and 0.5 A so that no external signal conditioning is required. The analog bus connector can be used to easily route your matix switch signals to an external device.

# System connections you can trust

The L4433A comes with two heavy duty 50-pin Dsub connectors that provide simple, reliable connection options. Each connector uses 30 micro inches of gold to ensure repeatable and accurate measurements. Other connection options include:

- Detachable terminal blocks with strain relief
- · Low-cost, standard 50-pin Dsub connector kits and cables
- · Mass interconnect solutions

# Ethernet connectivity enables simple connection to the network and remote access to measurements

The Ethernet interface offers highspeed connections for remote access and control. You can set up a private network to filter out unwanted LAN traffic and speed up the I/O throughput, or take advantage of the remote capabilities and distribute your tests worldwide. Monitor, troubleshoot, or debug your application remotely. Ethernet communication also can be used with the support of LAN sockets connections.

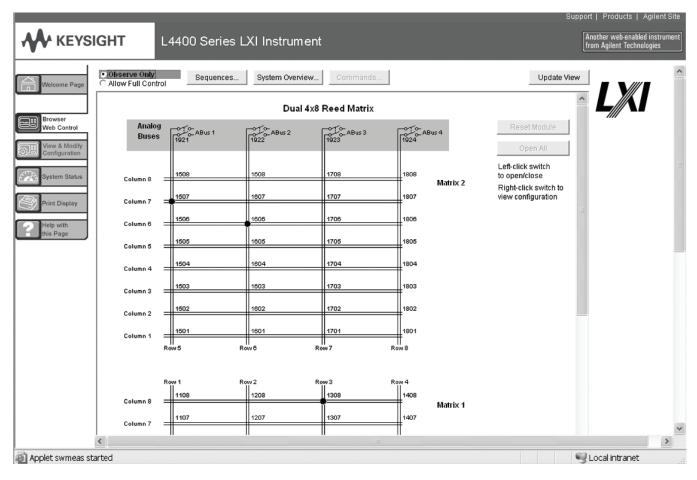


Figure 2. The Web interface makes it easy to set up, troubleshoot and maintain your test remotely.

The optional GPIB interface has many years of proven reliability and can be used for easy integration into existing applications.

The L4433A ships with the Keysight E2094N I/O Libraries Suite, which enables connections for Keysight and non-Keysight modular and traditional instruments. This makes it easy for you to configure and integrate instruments into your system.

# Fully featured graphical web interface makes it easy to set up and troubleshoot your tests from anywhere in the world

The built-in web server provides remote access and control of the instrument via a Java-enabled browser such as Internet Explorer. Using the web server, you can set up, troubleshoot, and monitor your instrument from remote locations.

- View and modify instrument setup
- Open or close switches
- · Send, receive or view SCPI commands
- · Define and execute switch sequences
- · View error queue
- · Get status reports on relay counts, firmware revisions, and more

Additionally, since the web server is built into the instrument, you can access it on any operating system that supports a web browser without having to install special software. Password protection and LAN lockout are also provided to limit access for additional security.


# Software for most popular programming environments

Full support for standard programming environments ensures compatibility and efficiency. You can use direct I/O with vour own software, or use standard IVI and LabVIEW software drivers that provide compatibility with the most popular development environments:

- · Keysight VEE Pro
- National Instruments LabVIEW. LabWindows/CVI, TestStand, and Switch Manager
- Microsoft C/C++ and Visual Basic

# High-performance switching wherever your application needs it





### Product specifications

Specifications and character	ristics		
	Channels/configurations		dual 4x8 8x8, 4x16 quad 4x8, 1-wire
	Switch type	Reed non-latching	
Input characteristics (per ch	annel)		
	Max volts 1		± 150 V peak <sup>2</sup>
	Max current (DC, AC RMS)	Switch current Carry current	0.5 A <sup>5</sup> / 0.05 A <sup>8</sup> 1.5 A <sup>5</sup> / 0.05 A <sup>8</sup>
	Power (W, VA) <sup>2,6</sup>		10 W <sup>7</sup>
	Volt-Hertz limit		10 8
	Initial closed channel resistance 3,9		< 1.5 $\Omega$ $^{5}$ / 200 $\Omega$ $^{8}$ nominal
General specifications			
	DC Isolation (ch-ch, ch-earth)		>10 GΩ
	Offset voltage <sup>3</sup>		<50 uV < 100 uV 1-wire
AC characteristics			
	Bandwidth at terminal block <sup>4</sup>		30 MHz <sup>5</sup> / 4 MHz <sup>8</sup> 2 MHz 1-wire
	Crosstalk at terminal block (ch-ch) <sup>4</sup>	300 kHz 1 MHz 20 MHz	-65 dB -65 dB -40 dB
	Capacitance at terminal block	HI-LO LO – earth	80 pF 75 pF
General characteristics			
	Relay life typical	No load 10 V, 100 mA Rated load	1000 M 10 M 10 k
	Open / close time, typical		0.5 ms / 0.5 ms
	Analog bus connection		Yes

<sup>1</sup> DC or AC RMS voltage, channel-to-channel or channel-to-earth

Measurement Accuracy For accuracy measurement specification, combine the DMM offset with the switch offset. Bandwidth of the switch may offset the accuracy of the AC measurement.

<sup>2</sup> Peak voltage, channel-to-channel or channel-to-earth

<sup>3</sup> Into analog bus connector

<sup>4 50</sup> Ohm source, 50 Ohm load, differential measurements verified (Sdd21)

<sup>5</sup> With input resistors bypassed. Bypassing resistors will reduce lifetime of relays. See the rated load relay life characteristics.

<sup>6</sup> Limited to 6 W channel resistance power loss per module

<sup>7</sup> Power restrictions allow only 20 channels to be closed at one time

<sup>8</sup> With 100 Ohm input protection resistors

<sup>9</sup> Channel resistance is typically  $< 1.5 \Omega$  but can go as high as  $50 \Omega$  when a channel is used in measurement applications with < 10 mA load current. Increased relay channel resistance for measurements with load currents below 10 mA can occur on cards that have been out of service or following relay inactivity for periods of greater than 1 week. Switching relays for 2K cycles prior to use may reduce the variation in channel resistance. Applies to the 34931A and 34932A. Keysight recommends the use of 4-wire Ohms for resistance measurements. For high accuracy voltage measurements, select the DMM input resistance setting of > 10 G ohms to minimize the impact of relay contact resistance.

# Product specifications (continued)

General system specifica	tions		
	Power supply	Universal 100 V to 240 V ±10%	
	Power line frequency	50 Hz to 60 Hz ±10% automatically sensed	
	Power consumption	15 VA	
	Operating environment	Full accuracy for 0°C to 55°C Full accuracy to 80% R.H. at 40 °C Pollution degree 1 of IEC 61010-1	
	Storage environment	-40°C to 70°C	
	Dimensions (H x W x L)	40.9 x 212.3 x 379.3 mm 1.61 x 8.36 x 14.93 in	
	Weight	3.9 kg, 8.6 lbs	
	Safety conforms to	CSA, UL/IEC/EN 61010-1	
	EMC conforms to	IEC/EN 61326-1, CISPR 11	
	Warranty	3 years	
Memory			
	States	5 instrument states with user label in non-volatile memory	
Software			
	Keysight connectivity software included	Keysight I/O Libraries Suite version 14 or greater (E2094N)	
Minimum system require	ements		
	PC hardware	Intel Pentium 100 MHz, 64 Mbyte RAM, 210 Mbyte disk space	
		Display 800x600, 256 colors, CD-ROM drive	
	Operating system <sup>1</sup>	Windows 98 SE/NT/2000/XP	
Computer interfaces			
		Standard LAN 10BaseT/100BaseTx	
		Optional IEEE 488.2 GPIB	
Software driver support	for programming languages		
	Software drivers	IVI-C and IVI-COM for Windows NT/2000/XP, LabVIEW	
	Keysight	VEE Pro	
	National Instruments	TestStand, Measurement Studio, LabWindows/CVI, LabVIEW, Switch Executive	
	Microsoft	C/C++, Visual Basic 6, Visual Studio. NET	

1 Load I/O Libraries Version M for Windows NT support or version 14.0 for Windows 98 SE support

# Ordering information

# L4433A Dual/quad 4x8 Reed Matrix

Includes User's guide on CD, power cord, and Quick Start package

# **Option GPIB**

Adds GPIB interface

# Option 0B0

Deletes printed manual set, full documentation included on CD ROM

# **Option ABA**

English printed manual set

# **Connection Options**

Select terminal block for discrete wiring, cables or connector kits. Cables and connector kits require 2 per instrument.

### 34933T

Terminal block for 34933A and L4433A dual 4x8 Matrix

# Y1135A

1.5 m 50-pin Dsub, M/F twisted pair with outer shield cable - 300 V

# Y1136A

3 m 50-pin Dsub, M/F twisted pair with outer shield cable - 300 V

# Y1139A

Solder cup connector kit with female 50-pin Dsub

#### Other accessories

### Y1160A

Rack mount kit for L4400 series instruments-racks 2 instruments side-by-side with sliding tray

Note: when using the L4400 series rack mount kit, use the Y1139A solder cup connector kit rather than the 34921T terminal block.

For additional information please visit: http://www.keysight.com/find/L4433A

### Related literature

### **Data sheets**

5988-6302EN, Keysight VEE Pro

5989-1439EN, Keysight E2094N I/O Libraries Suite 15.5

#### myKeysight

# www.keysight.com/find/mykeysight

A personalized view into the information most relevant to you.

#### www.axiestandard.org



AdvancedTCA® Extensions for Instrumentation and Test (AXIe) is an open standard that extends the AdvancedTCA for general purpose and semiconductor test. Keysight is a founding member of the AXIe consortium.

### www.lxistandard.org



LAN eXtensions for Instruments puts the power of Ethernet and the Web inside your test systems. Keysight is a founding member of the LXI consortium.

#### www.pxisa.org



PCI eXtensions for Instrumentation (PXI) modular instrumentation delivers a rugged, PC-based high-performance measurement and automation system.

### Three-Year Warranty



### www.keysight.com/find/ThreeYearWarranty

Beyond product specification, changing the ownership experience. Keysight is the only test and measurement company that offers three-year warranty on all instruments, worldwide.

# www.keysight.com/quality



Keysight Electronic Measurement Group DEKRA Certified ISO 9001:2008 Quality Management System

#### **Keysight Channel Partners**

#### www.keysight.com/find/channelpartners

Get the best of both worlds: Keysight's measurement expertise and product breadth, combined with channel partner convenience.

For more information on Keysight Technologies' products, applications or services, please contact your local Keysight office. The complete list is available at: www.keysight.com/find/contactus

#### **Americas**

Canada (877) 894 4414 Brazil 55 11 33 51 7010 Mexico 001 800 254 2440 United States (800) 829 4444

#### Asia Pacific

Australia 1 800 629 485 China 800 810 0189 Hong Kong 800 938 693 1 800 112 929 India 0120 (421) 345 Japan Korea 080 769 0800 Malaysia 1 800 888 848 Singapore 1 800 375 8100 Taiwan 0800 047 866 (65) 375 8100 Other AP Countries

# Europe & Middle East

Belgium 32 (0) 2 404 93 40 Denmark 45 45 80 12 15 358 (0) 10 855 2100 Finland France 0825 010 700\* \*0.125 €/minute Germany 49 (0) 7031 464 6333 Ireland 1890 924 204 Israel 972-3-9288-504/544 Italy 39 02 92 60 8484 Netherlands 31 (0) 20 547 2111 Spain 34 (91) 631 3300 Sweden 0200-88 22 55 United Kingdom 44 (0) 118 927 6201

For other unlisted countries: www.keysight.com/find/contactus (BP-04-10-14)

