Keysight M9502A and M9505A

2 and 5-Slot AXIe Chassis

Data Sheet





Product description

The Keysight Technologies, Inc. M9502A and M9505A AXIe chassis are fully compatible with the AXIe 1.0 specification. They provide 2 or 5 slots for AXIe instrument modules, and have an embedded system module that does not take up an instrument slot. The embedded system module (ESM) provides Gigabit LAN and Gen 2 x8 PCIe® interfaces for connecting the chassis to an external controller. To minimize rack space, the instrument module slots are arranged horizontally. In addition, the chassis are designed to be easily maintained. Both the power supply and fan tray can be removed with modules installed while the chassis remains in the rack.



Applications

- Aerospace and defense
- Computation
- Communications
- Electronics test
- Semiconductor testing
- High-energy physics

Features

- AXIe 1.0 compliant
- Embedded system module with Gen 2 PCle x8 and Gigabit LAN interfaces for connecting to host computer
- Keysight-exclusive, built-in inter-chassis synchronization for multi-chassis systems
- 62 differential local bus lines provide very large data path between adjacent modules
- High power with 200W cooling per slot
- Front-removable fan tray

Customer values

- AXIe chassis provide a high-performance platform to compliment PXI-based systems
- The compact, 2-slot chassis is ideal for transportable applications, but is also rack-mountable
- The 5-slot chassis provides a cost-effective solution when more AXIe slots are required
- The embedded AXIe system module and horizontal module placement save rack space, requiring only 2U or 4U, depending on model
- With the innovative cooling design, no additional rack space is required to meet cooling specifications

Easy Setup ... Test ... and Maintenance



Hardware platform

Compliance

The M9502A and M9505A chassis are fully compliant with the AXIe 1.0 specification. In addition, the chassis complies with AdvancedTCA (ATCA) PICMG 3.0 R2.0 specifications, and is electrically compatible with standard ATCA modules.

An additional half-height slot is built into the chassis and reserved for the embedded system module. This slot is not compatible with AXIe instrument modules or embedded computers. Embedded controllers must be installed in one of the instrument module slots.

Backplane configuration

The AXIe backplane in the Keysight M9502A and M9505A chassis include all of the following AXIe backplane lines:

- Timing and triggering signals including: 100 MHz clock, 100 MHz PCle clock (FCLK), point-to-point star trigger from ESM (SYNC), bi-directional point-to-point star trigger (STRIG), and 12 signal parallel trigger bus (TRIG)
- Distributed PCle Gen 2 data fabric from ESM (x4 to each slot) plus a secondary PCle data fatbric
- Distributed gigabit Ethernet LAN to each slot
- 62-pair local bus for adjacent module signaling or data transfer (AXIe only requires 18 pairs)
- DC power rail (normally 45-53 VDC)
- Intelligent Platform Management Bus (IPMB) for chassis control, including module power-up




Figure 1. 5-slot AXIe backplane

Easy Setup ... Test ... and Maintenance

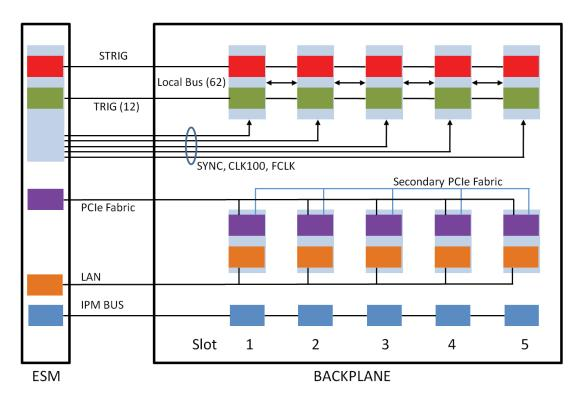


Figure 2. M9505A backplane block diagram

Embedded system module (ESM)

Both the M9502A and M9505A chassis contain an embedded system module that does not take up an instrument slot. This module performs the chassis management functions contained in the AXIe specification, including:

- Managing trigger and clock busses
- Managing clocks, including internal or external reference sources
- Gigabit LAN switching with a front panel RJ45 LAN connection (see module documentation to determine if it is supported for LAN communications)
- AXIe Fabric 1 switching (Gen 2 x4 lanes to each module slot)
- Monitoring the health of the chassis subsystems and modules
- Controlling the chassis cooling fans, and managing the chassis power-up sequence

In addition to the required functions, the system module also provides:

- Ability to synchronize multiple chassis with trigger and clocking signals (MultiFrame In/Out connectors)
- SMA connectors for external clock in/out and trigger in/out
- Gen 2 x8 PCle cable connector for connecting the chassis to an external computer
- USB 2.0 option provides USB connectivity for some AXIe modules.
 Only supported on a limited set of Keysight modules. See module documentation to determine if it supported for USB control.



Easy Setup ... Test ... and Maintenance

Innovative cooling

The AXIe chassis utilize a cooling design that does not require additional rack space to cool the modules. This allows the chassis to fit into 2U or 4U of rack space.

The cooling design uses auto-speed fans to pull in cool air. Air flows from right-to-left within the chassis. The ESM provides intelligent control of the power supplies and fans and ensures there is sufficient power/cooling for each module.

Lower maintenance costs

The chassis were designed to reduce maintenance costs. The innovative air-flow design does not require air filters to replace. In addition, the power supply and fans can be removed while the chassis is mounted in a rack, allowing the chassis to be serviced while keeping DUT cabling in place.

Software platform

Drivers

The M9502A and M9505A chassis come complete with IVI-COM, IVI-C, and LabVIEW drivers. Windows XP, Windows Vista, and Windows 7 operating systems are supported and applications can be completed using many different software tools including LabVEW, LabWindows/CVI, MATLAB, VEE, VisualStudio.NET (C/C++, C#, VB.NET).

Chassis Web server

Both AXIe chassis include a built-in Web server for configuration, control, and monitoring of the chassis. This Web server can be accessed by either LAN or PCIe.

The following functions are provided:

- Chassis information
- Chassis LAN configuration
- Instrument module inventory
- Trigger routing setup
- Chassis health (temperature, fan, power supply)

Soft front panel

A soft front panel interface is also provided to monitor and control the AXIe chassis. It has some of the basic functionality of the chassis Web page and communicates to the chassis using the IVI drivers. The soft front panel has two screens: trigger routing and chassis monitor.

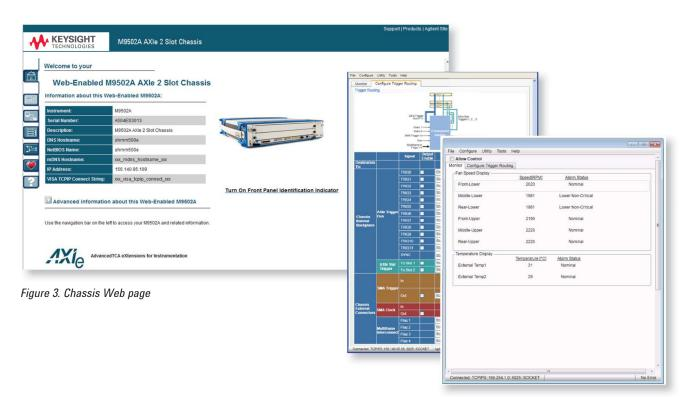


Figure 4. Chassis soft front panel interface

Charain shawa	4					
Chassis charac						
Standards compli						
	chitecture specificat					
	CMG 3.0 R2.0 specifi	cation				
Backplane						
			M9502A		M9505A	
Total slots			2		5	
Instrument modul	e slots		2		5	
System module			Embedded		Embedded	
Power supply o	characteristics					
AC input						
			M9502A		M9505A	
Operating voltage	range	1	00-240 VAC	100-240 VAC		
Input frequency ra	ange		50-60 Hz		50-60 Hz	
Input power cons	umption		800 VA		1280 VA	
Overcurrent protection		A	Auto-recovery		Auto-recovery	
Efficiency (typical)			85-90%		85-93%	
DC supply						
Model	DC output	Total DC module power	Total max module current	Load regulation	Maximum ripple and noise (20 MHz BW)	
M9502A	50 V	400 W	8 A	2%	1% pk-pk	
M9505A	52 V	1000 W	19.2 A	2%	500 mV pk-pk	
Chassis cooling a	and power dissipation	on				
Slot airflow direction				Right to left		
Chassis cooling intake			Right side of chassis			
Chassis cooling exhaust			Left side of chassis			
Chassis cooling fa	ans					
M9502A		Three 90.0	cfm fans on fan tray	with HIGH/AUT	O speed selector	
M9505A					H/AUTO speed selector	
Power dissipation, instrument slot			200 W max			

Clocks and triggers		
100 MHz system clock (CLK100)		
Accuracy	± 20	ppm
Duty cycle	45/	55%
Maximum slot-to-slot skew	100) ps
External clock in (SMA)		
Input frequency	10 MHz :	± 100 ppm
Input level	± 5 V, A0	Coupled
Minimum swing	250	mV
External clock out (SMA)		
Output frequency	101	ИНz
Output level	3.3 V	CMOS
Output load	50 (ohm
AXIe differential star trigger (ST	RIG)	
Maximum slot-to-slot skew	100) ps
External trigger out (SMA)		
Output level	3.3 V	CMOS
Output load	50 (ohm
External trigger in (SMA)		
Input level	± 5 V, adjusta	able threshold
Input impedance	4 kohm (pulled up to 2.5 V)	
Minimum swing	250 mV	
Environmental characteristic	CS ^{1, 2}	
Operating and storage condition		
	Operating	Storage
Temperature	0°C to 50°C	-25°C to 60°C
Humidity	Type tested at 95%, +40°C (non-condensing)	Type tested at 95%, +40°C (non-condensing)
Altitude	up to 3000 meters	up to 4600 meters
Shock and vibration		
Operating random vibration: type	tested at 5 to 500 Hz, 0.21 g rms	
Survival random vibration: type te	ested at 5 to 500 Hz, 2.09 g rms	
Acoustical sound power (LWA d	B, ref 1pW)	
	Worst case	Normal operation (25°C air intake)
M9502A	74.3	55.2
M9505A	77.6	62.8

^{1.} Samples of this product have been type tested in accordance with the Keysight Environmental Test Manual and verified to be robust against the environmental stresses of storage, transportation, and end-use; those stresses include but are not limited to temperature, humidity, shock, vibration, altitude, and power line conditions.

^{2.} Test methods are aligned with IEC 60068-2 and levels are similar to MIL-PRF-28800F Class 3

Regulatory characteristics

Safety

Complies with European Low Voltage Directive 2006/95/EC

IEC/EN 61010-1, 2nd Edition

Canada: CSA C22.2 No. 61010-1-04 USA: UL std no. 61010-1, 2nd Edition

German Acoustic statement

Acoustic noise emission LpA < 70 dB Operator position Normal position Per ISO 7779 Geraeuschemission LpA < 70 dB Am Arbeitsplatz Normaler Betrieb Nach DIN 45635 t.19

EMC

Complies with European EMC Directive 2004/108/EC

IEC/EN 61326-1

Canada: CSA C22.2 No. 61010-1-04

CISPR Pub 11 Group 1, Class A

AS/NZS CISPR 11

ICES/NMB-001

This ISM device complies with Canadian ICES-001; cet appareil ISM est conforme a la norme NMB-001 du Canada

General characteristics

Mechanical

iviecnanicai			
	Weight (nom) ¹	Size with bumpers	Size without bumpers
M9502A	7.7 kg (17 lbs)	462mm W x 102mm H x 414mm D	432mm W x 87mm H x 414mm D
M9505A	13.3 kg (29.3 lbs)	462mm W x 193mm H x 436mm D	432mm W x 177mm H x 436mm D

^{1.} Without modules

ESM front panel connectors

MultiFrame

Synchronizes timing signals with multiple daisy-chained chassis
Input Output

USB (Option U20) Connects a host to the chassis via USB 2.0*

PCle

Connects a host PC to the chassis via PCIe

Clock

External clock connections In Out

LAN

Trigger
External trigger
connections
In Out

Connects the host PC to the chassis, via 10/100/1000 Ethernet

> Status light Chassis status indicator light



* USB port is only supported for a very limited set of Keysight AXIe modules. Check module documentation or go to: www.keysight.com/find/axie-chassisusb for compatibility information.

System requirer	nents		
Operating systems	Windows XP, Service Pack 3 or later (32-bit)	Windows Vista, SP1 and SP2 (32-bit and 64-bit), Business, Ultimate, Enterprise, Home Basic, and Home Premium	Windows 7 (32-bit and 64-bit) Starter, Home Basic, Home Premium, Professional, Ultimate, Enterprise
Processor speed	600MHz or higher required 800MHz recommended	1GHz 32-bit (x86), 1GHz 64-bit (x64),no support for Itanium 64	1GHz 32-bit (x86), 1GHz 64-bit (x64), no support for Itanium 64
Available memory	256 MB minimum (1 GB or greater recommended)	1 GB minimum	1 GB minimum
Available disk space ¹	1.5 GB available hard disk space, includes: - 1GB available for Microsoft .NET Framework 3.5 SP1 ² - 100MB for Keysight IO Libraries Suite	1.5 GB available hard disk space, includes: - 1GB available for Microsoft .NET Framework 3.5 SP12 - 100MB for Keysight IO Libraries Suite	1.5 GB available hard disk space, includes: - 1GB available for Microsoft .NET Framework 3.5 SP12 - 100MB for Keysight IO Libraries Suite
Video	Super VGA (800x600) 256 colors or more	Support for DirectX 9 graphics with 128MB graphics memory recommended (Super VGA graphics is supported)	Support for DirectX 9 graphics with 128MB graphics memory recommended (Super VGA graphics is supported)
Browser	Microsoft Internet Explorer 6.0 or greater	Microsoft Internet Explorer 7 or greater	Microsoft Internet Explorer 7 or greater

^{1.} Because of the installation procedure, less memory may required for operation than is required for installation.

^{2.} NET Framework Runtime Components are installed by default with Windows Vista and Windows 7. Therefore, you may not need this amount of available disk space.

Configuration




Figure 5. Configuration

Recommended configuration

Configure the Keysight M9502A and M9505A AXIe chassis, as follows:

- 1. Configure the chassis connection to the host:
 - If you are using PCle to connect an external computer, select an appropriate PC interface card; the Keysight M9048A is recommended
 - For a list of tested computers, see 5990-7362EN.
 - If the AXIe modules support USB (see www.keysight.com/find/ axie-chassisusb) then you can use a USB cable to connect the AXIe chassis to the host. A PCIe interface card/cable is not required
- 2. If the M9536A embedded AXIe controller is used, it must go into slot one (it does not replace the ESM)
- Select an appropriate cable to connect the computer interface board to the system module; the Y1202A is recommended to connect the M9048A to the M9502A or M9505A
- 4. Select rack mount and MultiFrame cables as required

Hardware

Model	Description
M9502A	2-slot AXIe chassis with embedded system module
M9505A	5-slot AXIe chassis with embedded system module
Includes:	AXIe filler modules, getting started guide, drivers, and Keysight I/O libraries

Accessories

Model	Description
Y1225A	Rack mount kit for M9502A
Y1226A	Rack mount kit for M9505A
Y1223A	AXIe MultiFrame cable: 0.5m*
Y1224A	AXIe MultiFrame cable: 3m*
Y1232A	Soft carry bag for M9502A
N5650-00080	Single slot AXIe filler module

^{*}Check module documentation to see if MultiFrame cables are supported

Related products

Model	Description
	•
M9536A	Embedded AXIe PC controller
M9045B	PCIe ExpressCard adaptor: Gen 1
Y1200B	PCIe cable: x1 to x8, 2.0 m (used with M9045B)
M9048A	PCle desktop PC adapter: Gen 2, x8
Y1202A	PCIe cable: x8, 2.0 m (used with M9048A)

Software

Model	Description
Supported operating systems	Microsoft Windows XP (32-bit), Microsoft Windows Vista (32/64-bit), Microsoft Windows 7 (32/64-bit)
Standard compliant drivers	IVI-COM, IVI-C, LabVIEW
Supported application development environments (ADE)	Visual Studio (VB.NET, C#, C/C++), LabVIEW, LabWindows/CVI, VEE
Keysight IO Libraries	Includes: VISA Libraries, Keysight Connection Expert, IO Monitor

Ordering

Model	Description
M9502A	AXIe chassis: 2-slot with embedded system module
M9505A	AXIe chassis: 5-slot with embedded system module
Opt 900-932	Optional power cords
Opt U20	ESM USB 2.0 ¹ Includes USB cable

^{1.} USB port is only supported for a very limited set of Keysight AXIe modules. Check module documentation or go to: www.keysight.com/find/axie-chassisusb for compatibility information

Definitions for specifications

Specifications describe the warranted performance of calibrated instruments that have been stored for a minimum of 2 hours within the operating temperature range of 0 °C to 50 °C, unless otherwise stated, and after a 45 minute warm-up period. Data represented in this document are specifications unless otherwise noted.

Characteristics describe product performance that is useful in the application of the product, but that is not covered by the product warranty. Characteristics are often referred to as Typical or Nominal values.

- Typical describes characteristic performance, which 80% of instruments will meet when operated over a 20 °C to 30 °C temperature range. Typical performance is not warranted.
- Nominal describes representative performance that is useful in the application of the product when operated over a 20 °C to 30 °C temperature range. Nominal performance is not warranted.

Note: All graphs contain measured data from several units at room temperature unless otherwise noted.

Warranty and Calibration

Advantage services: Calibration and warranty

Keysight Advantage Services is committed to your success throughout your equipment's lifetime.

Warranty ¹	
Included	3-year warranty (return to Keysight), standard
R-51B-001-5Z	5-year return to Keysight warranty assurance plan

^{1.} Options not available in all countries.

myKeysight

myKeysight

www.keysight.com/find/mykeysight

A personalized view into the information most relevant to you.

www.axiestandard.org



AdvancedTCA® Extensions for Instrumentation and Test (AXIe) is an open standard that extends the AdvancedTCA for general purpose and semiconductor test. Keysight is a founding member of the AXIe consortium.

www.lxistandard.org



LAN eXtensions for Instruments puts the power of Ethernet and the Web inside your test systems. Keysight is a founding member of the LXI consortium.

www.pxisa.org



PCI eXtensions for Instrumentation (PXI) modular instrumentation delivers a rugged, PC-based high-performance measurement and automation system.

Three-Year Warranty



www.keysight.com/find/ThreeYearWarranty

Keysight's commitment to superior product quality and lower total cost of ownership. The only test and measurement company with three-year warranty standard on all instruments, worldwide.

Keysight Assurance Plans



www.keysight.com/find/AssurancePlans

Up to five years of protection and no budgetary surprises to ensure your instruments are operating to specification so you can rely on accurate measurements

www.keysight.com/quality



Keysight Electronic Measurement Group DEKRA Certified ISO 9001:2008 Quality Management System

Keysight Channel Partners

www.keysight.com/find/channelpartners

Get the best of both worlds: Keysight's measurement expertise and product breadth, combined with channel partner convenience.

PICMG and the PICMG logo, CompactPCI and the CompactPCI logo, AdvancedTCA and the AdvancedTCA logo are US registered trademarks of the PCI Industrial Computers Manufacturers Group. "PCIe" and "PCI EXPRESS" are registered trademarks and/or service marks of PCI-SIG

www.keysight.com/find/modular

www.keysight.com/find/axie-chassis

For more information on Keysight Technologies' products, applications or services, please contact your local Keysight office. The complete list is available at: www.keysight.com/find/contactus

Americas

Canada	(877) 894 4414
Brazil	55 11 3351 7010
Mexico	001 800 254 2440
United States	(800) 829 4444

Asia Pacific

Australia	1 800 629 485
China	800 810 0189
Hong Kong	800 938 693
India	1 800 112 929
Japan	0120 (421) 345
Korea	080 769 0800
Malaysia	1 800 888 848
Singapore	1 800 375 8100
Taiwan	0800 047 866
Other AP Countries	(65) 6375 8100

Europe & Middle East

Europe & Middle East	
Austria	0800 001122
Belgium	0800 58580
Finland	0800 523252
France	0805 980333
Germany	0800 6270999
Ireland	1800 832700
Israel	1 809 343051
Italy	800 599100
Luxembourg	+32 800 58580
Netherlands	0800 0233200
Russia	8800 5009286
Spain	0800 000154
Sweden	0200 882255
Switzerland	0800 805353
	Opt. 1 (DE)
	Opt. 2 (FR)

For other unlisted countries: www.keysight.com/find/contactus (BP-06-09-14)

United Kingdom

Opt. 3 (IT) 0800 0260637

