
Keysight Technologies

MOST Compliance Application for Infiniium Oscilloscopes

Data Sheet





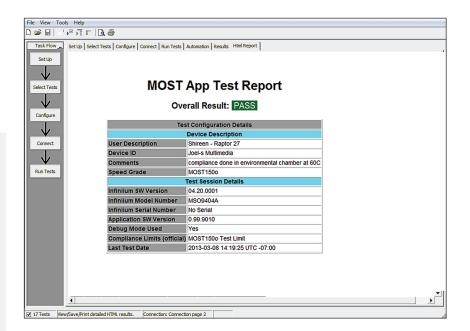
MOST50 and MOST150 Compliance Application Overview

This application is available in the following license variations

- Fixed to an oscilloscope frame
- Floating licenses
 - Server-based license
 - Transportable license

Features

- Quickly and easily test physical layer compliance to MOST technology standards.
- Supports
 - MOST50
 - MOST150 o-Phy
 - MOST150 c-Phy
- Automated setup saves time, reduces complexity, and ensures repeatability.
- 100% test coverage for both MOST50 and MOST150 specifications and included additional informative tests for MOST150 SP3 test points.
- Automatically generates detailed .html test reports with margin analysis.
- Supports remote control and automated testing.
- Multi-trial tests can be run over an extended period of time, for example, in an environmental chamber. A single .html report covers the results of all single run tests combined into a multi-trial report.



Quickly validate compliance to MOST technology standards.

Need to validate physical layer compliance to MOST technology standards? The Keysight Technologies, Inc. MOST compliance application will help you do this quickly and easily without having to be an expert.

The application runs on current Keysight Infiniium oscilloscopes. Unlike other vendors, who require additional jitter (EZJIT+) or serial data analysis (SDA) software to be purchased separately for MOST testing, Keysight's MOST compliance application embeds all jitter and serial data analysis capability needed for testing MOST devices, which provides lower pricing.

The application automates the process, loading the proper setup files; analyzing the measured results by comparing them to limits published in the specification; and report generation including margin analysis of each test so you can see precisely by how much each of your devices passed or failed each test.

Keysight's application can be run programmatically over a long period of time to facilitate testing over an extended period, for example, in an environmental chamber.

Need to generate MOST150 SP4 stress test patterns for receiver testing? Keysight's 81160 is certified as a source for MOST150 stress test patterns. Keysight's application controls both the oscilloscope and the pulse/function generator.

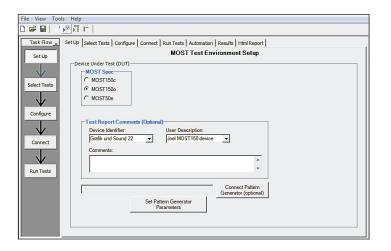
Infiniium oscilloscope users can equip their oscilloscopes with a variety of other automotive test tools including LIN, CAN, FlexRay protocol decode, and BroadR-Reach compliance testing.

MOST Compliance Setup

Setup

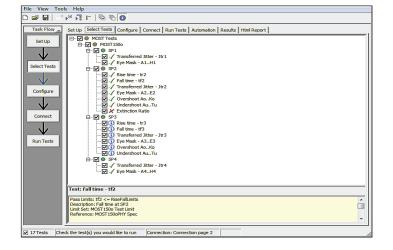
Quickly specify which MOST technology standard you are testing. The test selections available are then filtered according to the technology standard you select.

You can optionally name the device you are testing to provide your own generic description. These fields will be added to the test report, enabling you to more easily identify which results are associated with specific devices tested.



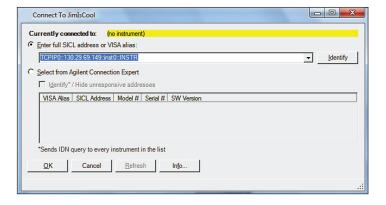
Select tests

Select a category of tests all at once, or specify individual tests. You can save tests and configurations as project files and recall them later for quick testing and review of previous test results. After tests are run, this menu will reflect test results as shown here.



Connect to 81160 for receiver stress testing

Keysight's 81160 allows users to perform additional stress testing for MOST150 receiver design and characterization. Change voltage levels, edge rates and edge delays.



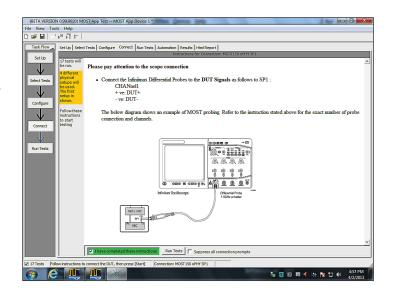
MOST Test Connections and Running Tests

Connect

This tab provides a graphical description of where and how to connect probes to each specification point.

MOST testing requires a differential probe. MOST150 requires a differential probe such as Keysight's N2750A with 1.5 GHz bandwidth.

For MOST150 optical testing, users will need an OEC (optical-to-electrical converter). MOST150 SP2 extinction ratio testing requires a DC-coupled OEC while all the other tests can use either AC-coupled or DC-coupled optical probe. Keysight has completed testing with the Hamamatsu C5658 AC-coupled OEC module while Graviton offers a DC-coupled OEC.

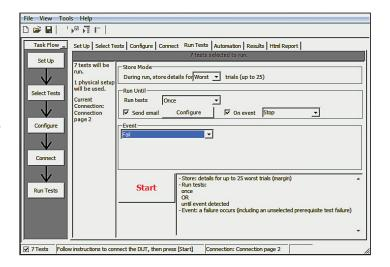


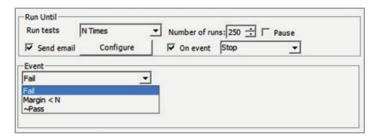
Run tests

Once connected, start the automated testing process. If testing across multiple specification points (SP1, SP2, SP3, SP4), the application will prompt when connections need to be changed to a new specification point.

The application allows single run testing or multiple run testing with up to 250 multirun tests in a trial. The application will store details of up to 25 of the trial runs.

Users can specify that tests run a certain number of times or until a test fails. The application can automatically e-mail when a test fails, is within a user-specified margin, or passes.





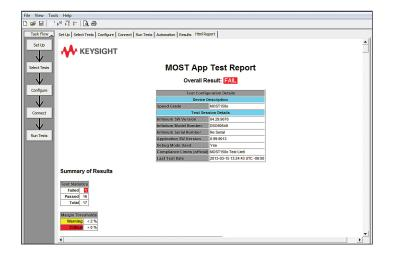
MOST Test Results Report

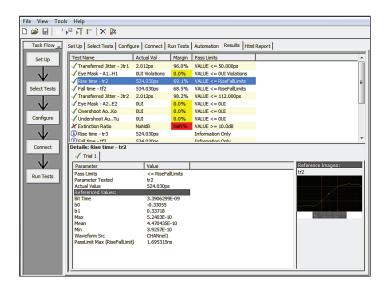
Test results report

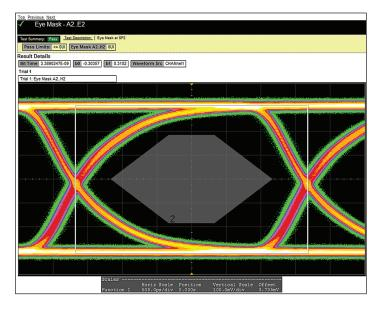
The application automatically generates an .html report. The report can be loaded on a PC or oscilloscope. It includes:

- Date and test equipment used along with any user naming of the tested device.
- Device pass or fail overview.
- Margins and limits for each specified test.
- The test report includes embedded screen shots taken during each test.
 Click on a hyperlink in the main test report to jump to a specific test result and associated image.

Users can save a project file that includes the test setup and report file. The project file can be loaded on any Infiniium oscilloscope with a MOST compliance application license.







MOST Test Coverage and Optional User-Defined Tests

Bit Rate

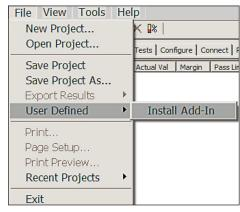
MOST50	SP1	SP2	SP3	SP4
Measurements	Eye diagram	Eye diagram	Eye diagram	Eye diagram
supported	Transferred jitter	Transferred jitter	Bit Rate	Bit Rate
	Bit Rate	Bit Rate		
MOST150 cPhy	SP1	SP2	SP3 (informative only)	SP4
Measurements	Eye mask	Eye mask	Eye mask	Eye mask
supported	Transferred jitter	Transferred jitter	Transferred jitter	Bit Rate
	Bit Rate	Rise/fall transition times	Rise/fall transition times	Transferred jitter
		Alignment jitter	Alignment jitter	
		Bit Rate	Bit Rate	
MOST150 oPhy	SP1	SP2	SP3 (informative only)	SP4
Measurements	Eye mask	Eye mask	Eye mask	Eye mask
supported	Transferred jitter	Transferred jitter	Transferred jitter	Bit Rate
	Bit Rate	Rise/fall transition times	Rise/fall transition times	Transferred jitter
		Optical overshoot and undershoot	Optical overshoot and undershoot	
		Extinction ratio	B0 and B1 level	
		B0 and B1 level	Alignment jitter	
		Alignment jitter	Bit Rate	

Extensibility

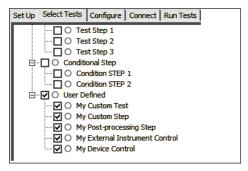
Add additional custom tests or steps to your application using the N5467A User-Defined Application (UDA) development tool (www.keysight.com/find/uda).

Add-ins may be designed as:

- Complete custom tests with configuration variables and connection prompts.
- Any custom steps such as pre- or post-processing scripts, external instrument control, and your own device control.



Importing a UDA Add-In into your test application



UDA Add-In tests and utilities in your test application

Specifications and Compatibility

MOST specifications

- MOST50, MOST Electrical Physical Layer Compliance Specification Rev 2.1, 7/2010
- MOST150 oPhy, Automotive Physical Layer Sub-Specification, Rev 1.1, 5/2010
- MOST150 oPhy Compliance Measurement Guideline Rev 1.1, 6/2010
- MOST150 cPhy Automotive Physical Layer Sub-specification, Rev 1.0, 1/2011



MOST compliance application for Infiniium oscilloscopes

Application Software			9000 Series	S-Series	90000 Series	Z-Series
MOST compliance application	Fixed	Factory-installed	Option 073	N6466B-1FP	Option 073	N6466A-1FP
		User-installed	N6466B-1NL	N6466B-1FP	N6466A-1NL	N6466A-1FP
			N6466B-1FP*		N6466A-1FP*	
	Floating	Transportable	N6466B-1TP*		N6466A-1TP*	
		Server-based	N5435A-068			

^{*} Requires Infiniium 5.0 or above

Additional required applications

- None

Oscilloscope compatibility

Supported Infiniium frames

- 9000 Series
- S-Series
- 90000 Series
- Z-Series

Required bandwidth

- MOST50: 500 MHz or more
- MOST150 1 GHz or more

MOST150 stress test source

Keysight 81160A pulse function generator

 Official stress test patterns for MOST150 SP4 testing automatically programmed into 81160 when needed

Recommended probing

- MOST50 500 MHz or better differential probe
- MOST150 1.5 GHz or better differential probe such as N2750A with solder-in or browser or 1130A probe amp with socketed probe head
- MOST150 oPhy
- Testing of optical standards require an OEC (optical to electrical converter).
 MOST150 SP2 extinction ratio testing requires a DC-coupled OEC while all the other tests can use either AC-coupled or DC-coupled optical probe. Hamamatsu offers the C5658 AC-coupled OEC module, while Graviton offers a DC-coupled OEC







myKeysight

myKeysight

www.keysight.com/find/mykeysight

A personalized view into the information most relevant to you.

www.axiestandard.org



AdvancedTCA® Extensions for Instrumentation and Test (AXIe) is an open standard that extends the AdvancedTCA for general purpose and semiconductor test. Keysight is a founding member of the AXIe consortium. ATCA®, AdvancedTCA®, and the ATCA logo are registered US trademarks of the PCI Industrial Computer Manufacturers Group.

www.lxistandard.org



LAN eXtensions for Instruments puts the power of Ethernet and the Web inside your test systems. Keysight is a founding member of the LXI consortium.

www.pxisa.org



PCI eXtensions for Instrumentation (PXI) modular instrumentation delivers a rugged, PC-based high-performance measurement and automation system.

Three-Year Warranty



www.keysight.com/find/ThreeYearWarranty

Keysight's commitment to superior product quality and lower total cost of ownership. The only test and measurement company with three-year warranty standard on all instruments, worldwide.

Keysight Assurance Plans



www.keysight.com/find/AssurancePlans

Up to five years of protection and no budgetary surprises to ensure your instruments are operating to specification so you can rely on accurate measurements.

www.keysight.com/go/quality



Keysight Technologies, Inc. DEKRA Certified ISO 9001:2008 Quality Management System

Keysight Channel Partners

www.keysight.com/find/channelpartners

Get the best of both worlds: Keysight's measurement expertise and product breadth, combined with channel partner convenience.

www.keysight.com/find/MOST

For more information on Keysight Technologies' products, applications or services, please contact your local Keysight office. The complete list is available at: www.keysight.com/find/contactus

Americas

Canada	(877) 894 4414
Brazil	55 11 3351 7010
Mexico	001 800 254 2440
United States	(800) 829 4444

Asia Pacific

Australia	1 800 629 485
China	800 810 0189
Hong Kong	800 938 693
India	1 800 112 929
Japan	0120 (421) 345
Korea	080 769 0800
Malaysia	1 800 888 848
Singapore	1 800 375 8100
Taiwan	0800 047 866
Other AP Countries	(65) 6375 8100

Europe & Middle East

Austria	0800 001122
Belgium	0800 58580
Finland	0800 523252
France	0805 980333
Germany	0800 6270999
Ireland	1800 832700
Israel	1 809 343051
Italy	800 599100
Luxembourg	+32 800 58580
Netherlands	0800 0233200
Russia	8800 5009286
Spain	0800 000154
Sweden	0200 882255
Switzerland	0800 805353
	Opt. 1 (DE)
	Opt. 2 (FR)
	Opt. 3 (IT)
United Kingdom	0800 0260637

For other unlisted countries: www.keysight.com/find/contactus (BP-07-10-14)

