
Keysight Technologies B1507A Power Device Capacitance Analyzer

Automatically evaluate all power device capacitance parameters (including Ciss, Coss, Crss, and Rg) under a wide range of operating voltages

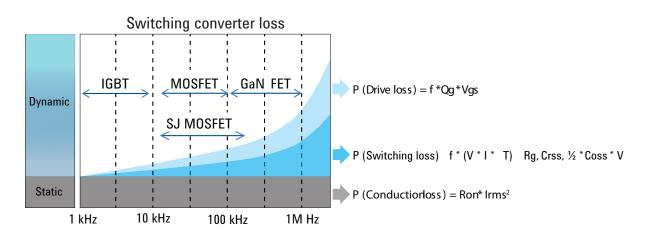




Crucial issues facing the power electronics industry

Do you understand the full impact of device capacitance on increasing switching power supply frequencies?

In general, higher switching frequencies allow power electronics circuits to be physically smaller and take up less area. However, as frequency increases the device on-resistance (Ron) becomes less important, and switching loss and driving loss become the dominant factors that determine overall circuit power loss. A power device's capacitance characteristics (which are nonlinear) are key parameters that help determine both switching and driving losses. Reverse transfer capacitance (Crss) and gate resistance (Rg) determine the switching speed, while the input capacitance (Ciss) determines the gate driving condition. In addition, the output capacitance (Coss) is also a key parameter in determining the switching loss for a resonant converter. Therefore, it has become more important than ever to accurately evaluate these parameters when designing power conversion circuits.



Do you worry about unknowingly using faulty power devices in your products?

As the occurrence of counterfeit and substandard power devices has become more common, the chance of accidentally using one or more of these devices in a power circuit has also increased.

Only checking current-voltage (IV) characteristics such as on-resistance (Ron) is not sufficient to screen out substandard devices. In fact, some devices have been intentionally manufactured with short channel widths to give them low Ron values. However, since capacitance is inversely proportional to channel width, these same devices have large and out-of-spec values for Crss. This means that when used in a circuit, these faulty devices will exhibit high levels of switching loss. For this reason, it is critical to measure device capacitance to prevent the use of defective power devices in your circuits.



The Keysight B1507A meets the challenges of power device capacitance evaluation

With the increasing use of power devices fabricated from emerging new materials such as SiC and GaN, switching power supplies are operating at increasingly higher frequencies. This makes accurate device capacitance characterization more important than ever before. The B1507A Power Device Capacitance Analyzer meets this need, providing a complete solution for the evaluation of power device capacitance (such as input, output, and reverse transfer capacitances). The B1507A can help power device development engineers maximize product value and performance by revealing detailed device characteristics. It can also help power electronic circuit designers maximize their products' value by helping them to select the optimal power devices for their applications. The B1507A's intuitive GUI allows you to automatically measure all capacitances under a wide range of operating voltages. In addition, it makes it easy to switch back and forth between leakage tests (to verify the device is not damaged) and capacitance measurements without having to do any recabling.



Features

- Measure transistor input, output and reverse transfer capacitances (Ciss, Coss, Crss, Cies, Coes, Cres) at high bias voltages
- Measure independent terminal capacitances (Cgs, Cgd, Cds, Cge, Cgc, Cce)
- Measure capacitances for normally-on devices such as SiC JFET or GaN FET
- Measure internal gate resistance (Rg)
- Continuous capacitance measurement as the gate voltage varies from negative to positive
- Easy to switch back and forth between leakage tests and capacitance measurements
- Wide operation voltage bias up to +/-3 kV
- Easy to use and fully automated measurement

Benefits

- Improved circuit performance through optimal power device selection
- Optimized (sufficient & efficient) circuit operating margins
- Reduced form factors
- Lower power losses
- Higher reliability through screening of faulty devices
- Reduced product costs
- Optimized power device value through junction capacitance minimization
 - Maximized productivity via faster development cycles
- Quick device trouble shooting

Measure device junction capacitances accurately and automatically

Measure capacitance at DC biases of up to 3 kV

The drain or collector terminal of a power device is often exposed to high voltages when it is off, which determines the value of its junction capacitances at the moment it turns on. Therefore, understanding how device capacitance changes with applied voltage is very important for power electronics circuit designers. Knowing the true value of device capacitance at a specific voltage and the calculated voltage the device will experience in a circuit allows you to select a power device with the lowest loss.

Measuring capacitance at high voltage biases is not easy. It requires both a good understanding of capacitance measurement theory as well as practical knowledge on how to connect the device and other necessary components (such as DC blocking capacitors and AC blocking resistors) correctly. In addition, since potentially lethal voltages are involved it requires a test setup that prevents the user from touching any high voltage nodes.

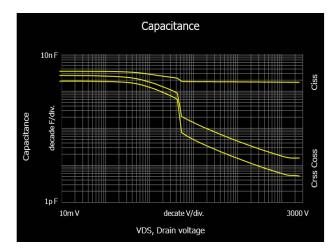
The B1507A meets all of these requirements. It can accurately and safely evaluate the junction capacitance voltage dependency of devices at up to 3 kV of DC bias. It can also compensate for the parasitic elements that affect cables and fixturing to produce reliable capacitance measurements.

Fully automated Ciss, Coss , Crss and Rg measurement

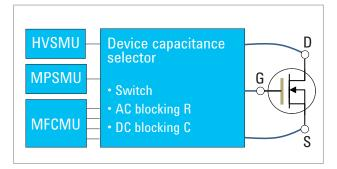
Measuring Ciss, Coss and Crss on a three-terminal power device is a tedious process. Each capacitance measurement requires a different connection scheme and some require additional external components. Moreover, any wiring mistakes with the AC guard, DC blocking capacitor or AC blocking resistor will result in an incorrect measurement.

The B1507A eliminates these concerns by automating the process to determine the drain or collector voltage dependencies of the input, output and reverse transfer capacitances.

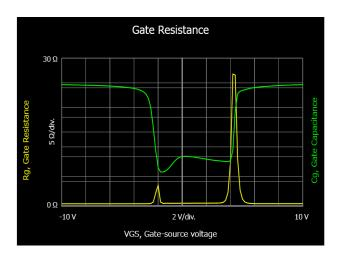
Gate resistance is another important parameter for circuit designers, since it impacts device operation speed and switching loss. The B1507A can automatically extract device gate resistance (Rg) when it performs capacitance measurement, thereby eliminating the need for additional complicated data analysis.



Ciss, Coss and Crss vs. drain voltage



Capacitance selector supports fully automated Ciss, Coss and Crss measurement



Gate resistance (Rg) and Ciss vs. gate voltage

Extensive range of capabilities meets both current and future capacitance measurement needs

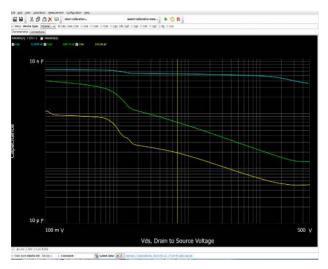
Easily measure normally-on device capacitances

The faster switching frequencies and higher operating temperatures of normally-on power devices such as GaN FETs and SiC JFETs have made their use in power circuits more common. Due to their higher operating frequencies, it is extremely important to understand and characterize the capacitance characteristics of these normally-on devices so as to minimize switching losses. However, measuring the capacitance characteristics of a normally-on device adds an additional level of complexity, since the device under test needs to be biased off with a negative effective gate voltage during the capacitance measurements. This consideration also has to be integrated with all of the standard issues around making capacitance measurements on three-terminal power devices (AC guard connection, DC blocking capacitor, AC blocking resistor, etc.).

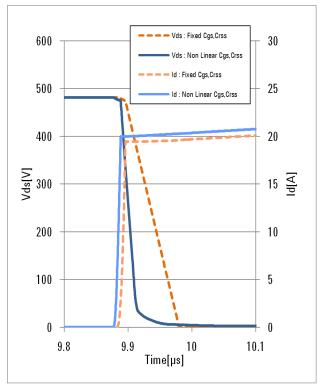
The B1507A's integrated capacitance selector and easy-to-use software eliminate the need to worry about all of these issues, allowing you to quickly and efficiently measure the capacitance characteristics of a normally-on device.

Obtain accurate models for switching waveform simulations

For power electronics circuit designers, circuit simulators such as SPICE are an essential tool. Accurate circuit simulations can significantly reduce costs by reducing development cycles and prototyping. However, until now acquiring an accurate model of power device non-linear capacitance characteristics has not been possible since no equipment existed that could perform the necessary high voltage capacitance measurements. The B1507A meets this need by providing precise values for Crss, Ciss and Rg, which are essential for accurate power circuit simulations. The switching characteristics on the right show simulation results using Crss, Ciss and Rg modeling data obtained with the B1507A.



Ciss, Coss and Crss vs. drain voltage on normally-on devices



Simulation example: Switching waveforms with & without CV and Rg data

Achieve accurate results immediately without the need for training or measurement expertise

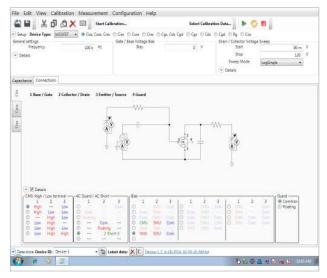
Intuitive user interface and simplified cabling connections eliminate the need for product training

The B1507A has a unique software interface that simplifies power device capacitance evaluation. The B1507A is also supplied with a library of test setups for common devices such as MOSFETs and IGBTs, which allows you to unpack the instrument and start measuring device capacitances immediately. Moreover, it is easy to customize the furnished setups as well as to create new ones from scratch if needed. The B1507A also provides a fool-proof test socket for three-pin power devices that can additionally be used with an insulated pad to test larger devices (such as power modules). All of these B1507A features combine to create an easy-to-use solution that does not require any product training and that greatly minimizes the chance of operator error.

Ability to easily switch between leakage and capacitance testing accelerates device development cycles

When evaluating device reliability, it is frequently necessary to measure junction leakage currents and/or breakdown voltage both before and after making junction capacitances measurements to insure that the DUT has not been damaged. This procedure is especially important for device manufacturers developing a new power device and for device users screening parts for counterfeit or substandard devices.

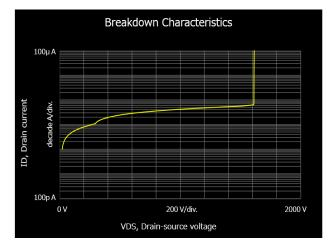
The B1507A meets all of these needs by providing a quick and easy way to make capacitance and leakage measurement without changing any cable connections. This results in faster development cycles for power device designers and quicker device selection for power circuit designers.



The B1507A's intuitive CV characterization software provides complete device CV characteristics in a few simple steps



Simplified DUT connections eliminates errors



Accurate blocking characteristics up to 3 kV

Key specifications and ordering guide

Capacitance measurement	Max bias	Gate		±100 V
		Collector/Drain		±3000 V
	Frequency rang	e		1 kHz to 1 MHz
	Capacitance range			10 fF to 1µF
Collector/ Drain channel	Max output	Voltage		±3000 V
		Current	DC	±8 A
	Source	Min. resolution	Voltage	200 μV
			Current	100 fA
	Measurement	Min. resolution	Voltage	200 µV
			Current	100 fA
Gate channel	Max output	Voltage		±100 V
		Current	DC	±100 mA
	Source	Min. resolution	Voltage	25 μV
			Current	500 fA
	Measurement	Min. resolution	Voltage	0.5 μV
			Current	10 fA
Characteristics ¹		Category	Param	eters
Capacitance chara	cteristics	Device Capacitance	Ciss, C	oss, Coss_eff, Cgs, Cgd, Cds, Cies, Coes, Cres
		Gate Resistance	Rg	
Static characteristics		Gate leakage current	lgss, lg	jes
		Output leakage current	ldss, lo	
		Breakdown voltage	BVds, I	
		Threshold voltage	V(th),V	ge(th)
1. Target device: M	OSFET, IGBT, Dio	de / Device type: Package,	Module, Wafer	
Ordering Information	tion			
Model number	Option	Descriptio	Description	
B1507A		Power Dev	vice Capacitance	Analyzer
	Power line fre	equency		
	050	50 Hz Line		
	060	60 Hz Line Frequency		
	Documentati	on		
	ABA	English User's Guide		
	ABJ Japanese User's Guide			
	Calibration			
	UK6	Commercial calibration certificate with test data		
	A6J	ANSI Z540	-1-1994 Calibratic	n
	Drive option			
	DR1			ve With A Read-only DVD Drive
B1506AU		Upgrade k	it for B1507A	
	Accessories			
	F10	3-pin Inline	e Package Socket I	Module

myKeysight

Three-Year Warranty

myKeysight

www.keysight.com/find/mykeysight

A personalized view into the information most relevant to you.



www.keysight.com/find/ThreeYearWarranty

www.keysight.com/find/AssurancePlans

Keysight's commitment to superior product quality and lower total cost of ownership. The only test and measurement company with three-year warranty standard on all instruments, worldwide.

Up to five years of protection and no budgetary surprises to ensure your

instruments are operating to specification so you can rely on accurate



ISO 9001:2008

.

measurements.

Keysight Assurance Plans

www.keysight.com/quality Keysight Technologies, Inc. DEKRA Certified ISO 9001:2008 Quality Management System

Keysight Channel Partners

www.keysight.com/find/channelpartners

Get the best of both worlds: Keysight's measurement expertise and product breadth, combined with channel partner convenience.





Keysight B1506A Power Device Analyzer for Circuit Design (1500 A/3 kV) www.keysight.com/find/b1506a



Keysight B1505A Power Device Analyzer/ Curve Tracer (1500 A/10 kV) www.keysight.com/find/b1505a



Keysight B1500A Semiconductor Device Analyzer www.keysight.com/find/b1500a

Keysight B2900 Precision Instrument Family www.keysight.com/find/b2900a For more information on Keysight Technologies' products, applications or services, please contact your local Keysight office. The complete list is available at: www.keysight.com/find/contactus

Americas

Canada	(877) 894 4414
Brazil	55 11 3351 7010
Mexico	001 800 254 2440
United States	(800) 829 4444

Asia Pacific

Australia 1 800 629 485 China 800 810 0189 Hong Kong 800 938 693 India 1 800 112 929 Japan 0120 (421) 345 080 769 0800 Korea Malaysia 1 800 888 848 1 800 375 8100 Singapore Taiwan 0800 047 866 Other AP Countries (65) 6375 8100

Europe & Middle East

United Kingdom

For other unlisted countries: www.keysight.com/find/contactus (BP-07-10-14)

0800 0260637



This information is subject to change without notice. © Keysight Technologies, 2014 Published in the USA, August 4 ,2014 5991–4657EN www.keysight.com