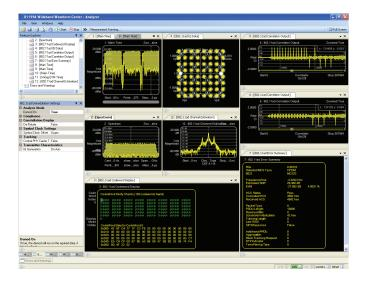
Keysight 81199A Wideband Waveform Center

# 



Data Sheet



# 

# Overview

The trend continues: Increasingly convenient wireless access is driving demand for more data in less time. As transmission rates climb, it puts additional strain on components, infrastructure, frequency spectrum and developers. The demand for wideband data is also inspiring the creation of new standards that utilize increasingly complex modulation schemes to transmit more data through the available spectrum.

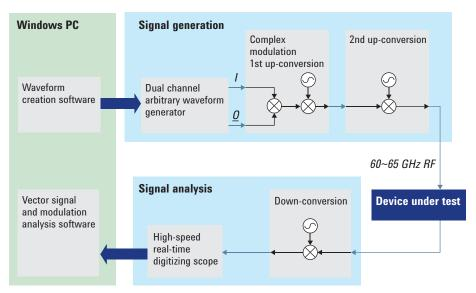
To help you keep pace with higher frequencies, wider bandwidths and new standards, Keysight Technologies, Inc. has created the 81199A Wireless Waveform Center software. Key elements include the Wideband Waveform Creator signal-generation application and the Wideband Waveform Analyzer application. Both support emerging wideband modulation formats such as Wireless HD and IEEE 802.11ad.

## Assemble a flexible and realistic solution

For every new device, product development includes testing and debugging of both the transmitter and receiver sections. Independent of the standard, a flexible and realistic test solution includes four key elements:

- Waveform creation
- Arbitrary waveform generation
- Frequency upconversion and downconversion
- Spectrum and signal analysis

Keysight offers all of these elements, and each is addressed in the pages of this overview. With this combination of advanced tools, you'll be well equipped to keep meeting the needs of data-hungry end users.



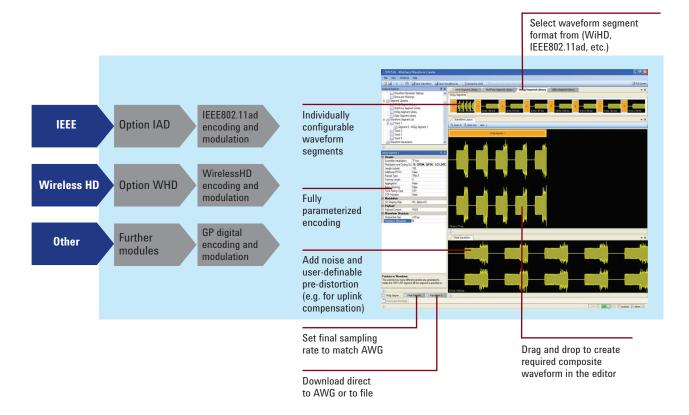
Block diagram of the complete test setup

### Keep it simple with drag-and-drop waveform creation

A variety of powerful software tools are available for waveform creation at baseband frequencies. For those who work with a Keysight arbitrary waveform generator (AWG), the most popular choices have been SystemVue from Keysight and MATLAB from The MathWorks. The newest member of the list is Keysight's Wideband Waveform Creator.

As part of the Wideband Waveform Center, the Wideband Waveform Creator makes it easy to test emerging modulation formats such as Wireless HD and IEEE 802.11ad. The WiGig standard has been incorporated into the IEEE 802.11ad standard. The major capabilities and functions are shown in the figure.

For each standard, Wideband Waveform Creator includes a library of individually configurable waveform segments. Assembling a signal is a matter of dragging and dropping waveform segments and then assigning essential attributes related to encoding and modulation. You can also add noise, IQ impairments and user-defined pre-distortion for uplink compensation and other such functions. The final steps are selecting a sample rate that matches the AWG and then downloading the signal to an AWG or a file.



### Enhance your reality with arbitrary waveform generation

When testing 60 GHz wireless signals, one of the biggest challenges is creating test signals with 2 GHz modulation bandwidth, which is up to 100 times wider than that of the IEEE 802.11ac standard. Our latest generation of arbitrary waveform generators can meet the challenge: the standalone Keysight 81180B 4.6 GSa/s AWG instrument and the AXIe-based Keysight M8190A 12 GSa/s AWG module.

Key features of the 81180B include 12-bit resolution, up to 64 MSa memory, and advanced sequencing capabilities. The standard 81180B includes one output channel, and it can be configured with a second output channel to support generation of complex I/Q modulation. A single channel can also be configured to directly generate IF signal with up to 2 GHz modulation bandwidth on a carrier frequency of up to 1.5 GHz.

The M8190A can operate in two different modes: 12-bit resolution at up to 12 GSa/s, or 14-bit resolution at up to 8 GSa/s. The 14-bit mode provides the highest possible spurious-free dynamic range (SFDR) at wide bandwidth, and the 12 GSa/s mode enables generation of direct IF signals up to 5 GHz. To maximize flexibility, switching between the two modes can be done on the fly via software control. In either the 12- or 14-bit mode, the availability of up to 2 GSa of memory combined with advanced sequencing capabilities ensures long playback times when you're creating complex signal scenarios.

With Keysight, you can take reality to the extreme. The 81180B and M8190A AWGs are the sources of greater fidelity, delivering high resolution and wide bandwidth—simultaneously. This unique combination lets you create signal scenarios that push your designs to the limit and bring new insight to your analysis.

# Enable high precision on the transmitter and receiver sides

Accurate testing requires precise frequency conversion. On the transmitter side, upconversion translates simulated signals up to the frequency range of the device under test (DUT). On the receiver side, precise down-conversion brings the signal into the range of the DUT's internal circuitry into the range of powerful tools for spectrum, signal and modulation analysis.

#### Upconversion: Signal simulation on the transmitter side

IF-band frequency upconversion can be accomplished with a vector signal generator that includes wideband external I/Q inputs. One excellent example is the Keysight E8267D PSG vector signal generator, which provides IF frequency coverage up to 44 GHz and can be configured with an optional pair of wideband external I/Q inputs (Option 016).

A custom-designed upconverter such as the Keysight N5152A provides frequency conversion into the RF range, spanning 57 to 66 GHz. A high precision microwave analog signal generator such as the N5183A MXG can be used to provide a stable local oscillator (LO) signal for the upconverter.

#### Downconversion: Signal analysis on the receiver side

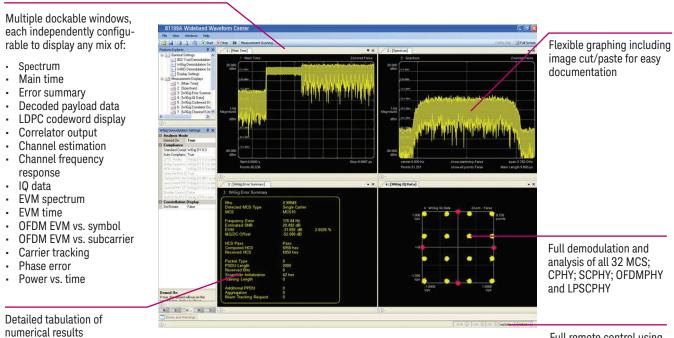
A custom-designed downconverter such as the N1999A provides frequency translation to the IF band. For excellent signal analysis and modulation analysis, consider a Keysight Infiniium 90000 X Series oscilloscope—with up to 32 GHz analog bandwidth and the Keysight N9030A PXA signal analyzer with frequency coverage that reaches up to 50 GHz and can be extended to 325 GHz and beyond using external mixing.

These instruments are compatible with the industry-leading Keysight 89600 vector signal analysis (VSA) software. The 89600 VSA supports more than 30 hardware platforms and can run on a PC or inside newer Keysight instruments based on Windows. The VSA software supports more than 70 signal formats, provides advanced demodulation capabilities, and performs measurements of EVM and other important signal characteristics.

Within the Wideband Waveform Center, the Wideband Waveform Analyzer is another important part of the receiver-side solution. This functionality provides a software environment for modulation analysis of fully coded signals, and the graphical presentation of results enables at-a-glance detection of problems. The figure describes additional capabilities that are part of the Wideband Waveform Analyzer.

#### Characterizing devices with network analysis

For additional RF characterization from 10 MHz to 67 GHz, a microwave network analyzer provides single-connection measurements of active devices such as amplifiers, mixers and frequency converters. To simplify test configuration, built-in elements include a second signal source, a combiner and internal signal-routing switches. Example measurements include S-parameters, gain compression, two-tone measurements, and noise-figure measurements on converters and two-port devices.



Full remote control using SCPI over LAN/telnet/ sockets

# Solution details for the 81199A Wideband Waveform Center

#### Option 001: Wideband waveform creator

General features:

- IQ impairments and Gaussian noise addition
- Pre-distortion: complex and sin(x)/x
- Output direct to Keysight arbitrary waveform generators
- Unencrypted output to file (Option DFP)
- I/Q data in CSV, BIN, or MAT format

General-purpose digital modulation:

- Single-tone , two-tone and multi-tone
- QPSK, 8-PSK, 16-QAM, 64-QAM, GMSK, Pi/2-BPSK
- Configurable baseband filtering

Option WHD: Wireless HD

- V1.0b compliant waveform
- Supports HRP and PRP
- Supports all V1.0b transmit modules

Option IAD: IEEE 802.11ad

- Waveforms fully compliant with IEEE802.11ad-2012
- Supports control, SC and OFDM PHYs
- Suppors all 32 MCS

#### Option 002: Wideband waveform analyzer

- Color-coded composite constellation display
- Multiple dockable windows, each independently configurable to display one of 13 measurement results:
  - Spectrum
  - Main time
  - Constellation
  - Error vector spectrum
  - EVM vs. subcarrier
  - EVM vs. symbol
  - Equalized frequency response magnitude
  - Equalized frequency response phase
  - Tracking error
  - Cross correlation
  - Error summary
  - Header summary
  - Payload analysis

#### Detailed measurements for option WHD

#### Full list of HRP measurements

- EVM (dB and % rms)
- Peak EVM (dB and % rms) and symbol/subcarrier location of peak
- Data EVM (dB and % rms)
- Pilot EVM (dB and % rms)
- QPSK EVM (dB and % rms)
- 16-QAM EVM (dB and % rms)
- Frequency error
- Sync correlation
- Symbol clock error
- I/Q timing skew
- I/Q quadrature error
- I/Q DC offset
- I/Q gain imbalance
- Common tracking error
- Time-domain preamble power (dBm)
- Frequency-domain preamble power (dBm)
- TD/FD preamble relative power (dB)
- Pilots relative power (dB)
- TD preamble correlation
- FD preamble correlation
- Header checksum (HCS) pass/fail
- Header beam-tracking bit
- Header UEP mapping-mode bit
- Header S0, S1, S2, S3 bits
- Subpacket 1 7 transmit-mode index
- Subpacket 1 7 subpacket length (in octets)
- Subpacket 1 7 payload checksum (PCS) pass/fail
- Payload 1 7 data octet decode

#### Full list of LRP measurements

- EVM (dB and % rms)
- Peak EVM (dB and % rms) and symbol/subcarrier location of peak
- Data EVM (dB and % rms)
- Pilot EVM (dB and % rms)
- QPSK EVM (dB and % rms)
- 16-QAM EVM (dB and % rms)
- Frequency error
- Sync correlation
- Symbol clock error
- I/Q timing skew
- I/Q quadrature error
- I/Q DC offset
- I/Q gain imbalance
- Common tracking error
- Time-domain preamble power (dBm)
- Frequency-domain preamble power (dBm)
- TD/FD preamble relative power (dB)
- Time-domain preamble field cross correlations
- Header checksum (HCS) pass/fail
- Payload checksum (PCS) pass/fail
- Mode index
- Payload length
- Scrambler initialization
- Payload decode

#### Full List of mixed HRP/LRP measurements

- HRP/LRP relative frequency error
- HRP/LRP relative symbol clock error

# Detailed measurements for Option IAD

Measurement	СРНҮ	SCPHY	OFDMPHY	LPSCPHY
Spectrum	•	•	•	•
Time	•	•	•	•
Preamble rho	•	•	•	•
Detected MCS type	•	•	•	•
Frequency error	•	•	•	•
Symbol clock error	•	•	•	•
Estimated SNR	•	•	•	•
EVM	•	•	•	•
EVM (DC compensated)		•		•
I & Q DC offset		•		•
IQ amplitude imbalance		•		•
LO Quadrature error		•		•
Header information	٠	•	•	•
– MCS		٠	•	•
<ul> <li>HCS status</li> </ul>	٠	٠	•	•
<ul> <li>Computed HCS</li> </ul>	٠	•	•	•
<ul> <li>Received HCS</li> </ul>	•	•	•	•
– Packet type	٠	•	•	•
– PSDU length	•	•	•	•
<ul> <li>Scrambler initialization</li> </ul>	•	•	•	•
<ul> <li>Training length</li> </ul>	•	•	•	•
– Last RSSI		•	•	•
<ul> <li>SIFS response</li> </ul>	•	•	•	•
– Additional PPDU		•	•	•
- Aggregation		•	•	•
<ul> <li>Beam tracking request</li> </ul>		•	•	•
– DTP indicator			•	
<ul> <li>Tone pairing type</li> </ul>			•	
Decoded payload data (octets or bits)	•	•	•	•
LDPC codeword display (octets or bits		•	•	
RS codeword display (octets or bits)	,			•
Correlator outputs (Ga32, Gb32)	•			
Correlator outputs (Ga64, Gb64)		•	•	•
Correlator outputs (Ga128, Gb128)	•	•	•	•
Channel estimation CEF A, CEF B or	٠	•	•	•
CEF A+B)				
Channel frequency response	٠	٠	•	٠
IQ Data (color coded header, data and	•	•	•	•
pilots)				
EVM spectrum		•	•	•
EVM time	•	•	•	•
OFDM EVM vs. symbol (color coded)			•	
OFDM EVM vs. subcarrier (color coded	)		•	
Carrier tracking		•	•	•
Phase error	•	•	•	•
Power vs. time	•	•	•	•

# Tasks and relevant Keysight products

Task	Relevant Keysight Products
Signal creation	81199A Wideband Waveform Creator in Wideband Waveform Center
Signal generation	81180B wideband arbitrary waveform generator; two channels, 64 MSa, 10-bit resolution, 4.6 GSa/s M8190A wideband arbitrary waveform generator; two channels, 2 GSa, 14-bit resolution, 12 GSa/s E8267D PSG vector signal generator; up to 44 GHz + Opt 016 wideband external I/Q inputs E8257D-567 frequency range from 250 kHz to 67 GHz (CW) N5152A 5 GHz/57-66 GHz upconverter N5183A-520 MXG microwave signal generator (serves as upconverter local oscillator)
Network analysis	E8361C PNA Series microwave network analyzer, 10 MHz to 67 GHz V11644A mechanical calibration kit, 40 to 75 GHz, waveguide, WR-15
Spectrum analysis	E4448A PSA Series spectrum analyzer, 3 Hz to 50 GHz + Option AYZ (external mixing) 11974V preselected millimeter mixer, 50 GHz to 75 GHz + Option 001 (calibration accessory) N9030A PXA Series spectrum analyzer, 3 Hz to 50 GHz M1970V, 50 to 75 GHz waveguide harmonic mixer
RF power measurements	N1913/14A, EPM Series power meters V8486A V-band power sensor, -30 dBm to +20 dBm Option H02 V-band power sensor, -60 dBm to +20 dBm N8488A, 10 MHz to 67 GHz power sensor, -35 dBm to +20 dBm
Signal acquisition	N1999A 57-66 GHz downconverter N5183A-520 MXG microwave signal generator (serves as downconverter local oscillator) Infiniium 90000 Series high-performance oscilloscope, up to 13 GHz 1169A 12 GHz InfiniiMax II series probe amplifier + N5380A InfiniiMax II 12 GHz differential SMA adapter Infiniium 90000 X-Series high-performance oscilloscope, up to 32 GHz
Vector signal analysis	89600 vector signal analysis software 81199A Wireless HD/IEEE 802.11ad wideband waveform analysis software
Device testing	66300 mobile-communications DC sources
Protocol analysis	N5998A HDMI protocol/audio/video analyzer and generator

www.axiestandard.org

m	/Key	ysig	ht

myKeysight www.keysight.com/find/mykeysight A personalized view into the information most relevant to you.

## AXIe

DEKRA Certified ISO 9001:2008

AdvancedTCA® Extensions for Instrumentation and Test (AXIe) is an open standard that extends the AdvancedTCA for general purpose and semiconductor test. Keysight is a founding member of the AXIe consortium.

www.keysight.com/quality Keysight Electronic Measurement Group DEKRA Certified ISO 9001:2008 Quality Management System

Keysight Channel Partners www.keysight.com/find/channelpartners Get the best of both worlds: Keysight's measurement expertise and product breadth, combined with channel partner convenience.

www.keysight.com/find/80211ad

For more information on Keysight Technologies' products, applications or services, please contact your local Keysight office. The complete list is available at: www.keysight.com/find/contactus

#### Americas

Canada	(877) 894 4414
Brazil	55 11 3351 7010
Mexico	001 800 254 2440
United States	(800) 829 4444

#### Asia Pacific

1 800 629 485
800 810 0189
800 938 693
1 800 112 929
0120 (421) 345
080 769 0800
1 800 888 848
1 800 375 8100
0800 047 866
(65) 6375 8100

#### Europe & Middle East

Austria	0800 001122
Belgium	0800 58580
Finland	0800 523252
France	0805 980333
Germany	0800 6270999
Ireland	1800 832700
Israel	1 809 343051
Italy	800 599100
Luxembourg	+32 800 58580
Netherlands	0800 0233200
Russia	8800 5009286
Spain	0800 000154
Sweden	0200 882255
Switzerland	0800 805353
	Opt. 1 (DE)
	Opt. 2 (FR)
	Opt. 3 (IT)
United Kingdom	0800 0260637

For other unlisted countries: www.keysight.com/find/contactus (BP-05-23-14)



This information is subject to change without notice. © Keysight Technologies, 2013 - 2014 Published in USA, August 3, 2014 5990-9141EN www.keysight.com