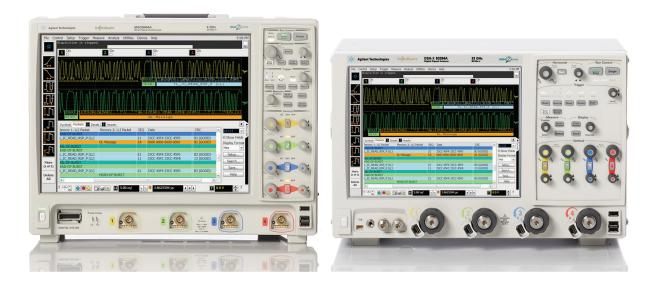


MIPI LLI (M-PHY) Protocol Triggering and Decode for Infiniium Series Oscilloscopes

Data Sheet





MIPI LLI (M-PHY)

MIPI (Mobile Industry Processor Interface) serial buses are the backbone for communication in mobile products. The serial bus interface provides content-rich points for debug and test. However, since these protocols transfer bits serially, using a traditional oscilloscope has limitations. Manually converting captured 1's and 0's to protocol requires significant effort, can't be done in real-time, and includes potential for human error. In addition, traditional scope triggers are not sufficient for specifying protocol-level conditions.

Extend your scope capability with Agilent's MIPI Low Latency Interface (LLI) triggering and decode application. This application makes it easy to debug and test designs that include MIPI LLI buses using your Infiniium Series oscilloscope.

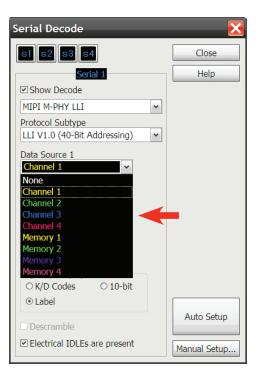
- Set up your scope to show MIPI LLI protocol decode in less than 30 seconds
- Get access to a rich set of integrated protocol-level triggers
- Save time and eliminate errors by viewing packets at the protocol level
- Use time-correlated views to quickly troubleshoot serial protocol problems back to their timing or signal integrity root cause

Serial Decode Close s1 s2 s3 s4 Help Show Decode MIPI M-PHY LLI * CAN DVI/HDMI Ethernet 10GBASE-KR Fibre-Channel FlexRay Generic 8b/10b InfiniBand I2C JTAG (IEEE 1149.1) LIN MIPI D-PHY MIPI M-PHY DiaRFv4 MIPI M-PHY LL MIPI M-PHY UniPro PCI Express PCI Express Gen3 RS-232/UART SAS SATA SPI Auto Setup SVID USB 2.0 USB 3.0 Manual Setup. XAUI

30-second MIPI setup

Configure your oscilloscope to display protocol decode in under 30 seconds. Use "Auto Setup" to automatically configure sample rate, memory depth, threshold and trigger levels. The following are the MIPI LLI protocols and features that will be supported by the application.

- 1. Supports LLI v1.0 decode and triggering
- 2. Decodes high-speed (HS-BURST) and low-speed Pulse Width Modulation (PWM-BURST) modes
- 3. Decodes with cyclical redundancy check (CRC) support
- 4. Supports decode on Tx and Rx traffics
- 5. Supports search capability for various frames, sequences and errors



Support for live and saved waveforms

Perform and view decode information on both live and saved waveforms. Decode up to any combination of four live or saved waveforms.

MIPI LLI (M-PHY) Setup, Protocol Triggering, and Search Capabilities

Get access to a rich set of integrated protocol-level triggers. The application includes a suite of configurable protocol-level trigger conditions specific to MIPI LLI. When serial triggering is selected, the application uses software-based triggering.

With software-based protocol triggering, the oscilloscope takes signals acquired using either the scope or digital channels and reconstructs protocol frames after each acquisition. It then inspects these protocol frames against specified protocol-level trigger conditions and triggers when the condition is met.

| Serial Search | | _ | \mathbf{X} |
|--|--------|-------------|---------------|
| ✓ Enable Searching ✓ Trigger On Search ✓ Stop On Trigger | | | Close Help |
| Protocol | | Search So | |
| s1:MIPI M-PHY LLI | | ✓ Channel : | · · |
| CType LLI Transactions | | | • |
| TL_IC_WDATA_REQ_ | P (LI | L) | ~ |
| Fields | | | |
| CCI | • | 1 | Hex 🖌 |
| SEQ | ~ | 00 | Hex 💌 |
| CRC | ~ | 2B64 | Hex 🕶 |
| Edit | t as S | Sequence | |
| Use Navigation tab belo search results when sto | | | Bits |

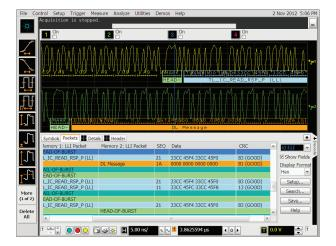
MIPI trigger and search setup

Quickly access the software-based trigger via the trigger or search menus. Software-based triggering enables quick setup of data, remote, or error frames.

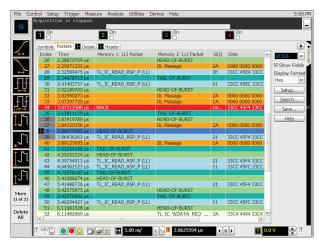
MIPI LLI (M-PHY) Protocol Decode

Get access to a rich set of integrated protocol-level triggers. The application includes a suite of configurable protocol-level trigger conditions specific to MIPI LLI. When serial triggering is selected, the application uses software-based triggering.

With software-based protocol triggering, the oscilloscope takes signals acquired using scope channels and reconstructs protocol frames after each acquisition. It then inspects these protocol frames against specified protocol-level trigger conditions and triggers when the condition is met.




Quickly move between physical and MIPI LLI protocol layer information using the time-correlated tracing marker. Display protocol content using embedded decode in the waveform area, or see protocol events in a compact listing format. Minor tick marks indicate clock transitions. Major tick marks indicate segments of the serial packet MIPI LLI measurements are automatically time-correlated with measurement on other scope channels.



Compact protocol using the full screen listing

The protocol viewer window shows the index number, time stamp value identifier, packet type, and data values for each MIPI LLI packet. Data in the listing window can be saved to a .csv or .txt file for offline.



MIPI LLI decode embedded in waveform area

Utilize the oscilloscope waveform area to display decode information. Minor ticks indicate clock transitions and major ticks show segments within each MIPI LLI packet.

| Install Option License |
|------------------------|
| License Type |
| O Local License |
| |
| License Server |
| dvuqa07 |
| Borrow License |
| License To Borrow |
| MIPI M-PHY LLI |
| Borrow For |
| 30 days |
| Borrow License |

Using multiple scopes?

Server-based licensing allows users to borrow an application for a specified period of time.

| | | Sec | ment | index | 8190 |
|-------|--------|-----|------|-------|-------------|
| Numbe | r of s | | | | 8192 |
| | 1 | | Tim | e tag | 34.97945655 |
| | | | | 0100 | |
| | H | 4 > | M | 8190 | |

Long time captures using segmented memory

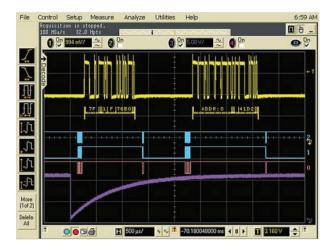
In this example, MIPI LLI traffic was captured for near 35 seconds. Segmented memory uses time tags to track time between segment acquisitions.

MIPI LLI (M-PHY) Protocol Decode Continued



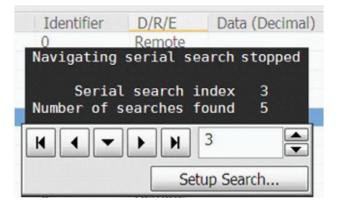
Time correlation with other system activity

Protocol measurements are automatically time-correlated with measurements taken on other analog or digital (on MS0 models) channels.



Precise MSO triggering and display

Mixed-signal oscilloscope measurement in a mobile system using both digital and analog acquisition channels.



Post-acquisition searching

Search acquired protocol listings using a menu that is identical to the trigger menu. Quickly move to next occurrence of a specified event.

MIPI LLI (M-PHY) Application Specifications and Characteristics

| MIPI | |
|--------------------------------|--|
| MIPI sources | Analog channels 1, 2, 3, or 4 Any waveform memories The application relies on probing and trigger/measurement thresholds to properly condition the signal for triggering and decode. Differential probing may be required |
| Data rate | Up to 6 Gbps |
| Protocol type | LLI v1.0 |
| Auto setup | Automatically configures oscilloscope settings for proper MIPI LLI decode and software-based protocol search including memory depth, edge triggering, holdoff, sample rate, and measurement thresholds |
| Decoded fields | All including extended frame format |
| Triggering (software-based) | PA message Service transactions DL message LLI transactions Head-of-burst Tail-of-burst NACK Symbol sequence Error |

Recommended oscilloscopes

The LLI protocol decoder is compatible with Agilent Infiniium Series oscilloscopes with operating software revision 4.20 or higher. For oscilloscopes with earlier revisions, free upgrade software is available here: www.agilent.com/find/scope-apps-sw.

| Data rate | Minimum bandwidth | Minimum channels | Compatible oscilloscopes |
|--------------------------|----------------------|---------------------|--|
| Gear 1 (Up to 1.46 Gbps) | 6 GHz | 2 | Infiniium 9000, S-Series, 90000 and Z-Series |
| Gear 2 (Up to 2.92 Gbps) | 12 GHz | 2 | Infiniium 90000 and Z-Series |
| Gear 3 (Up to 5.83 Gbps) | 20 GHz | 2 | Infiniium 90000 and Z-Series |

Ordering information

To purchase the LLI protocol decoder with a new or existing Infiniium Series oscilloscope, order the following options.

Software options

| Application | License t | суре | Infiniium Z-Series | Infiniium S-Series | Infiniium 90000 Series | Infiniium 9000 Series |
|--------------------------------|-----------|-------------------|-----------------------|-----------------------|---------------------------|---------------------------|
| LLI protocol | Fixed | Factory-installed | N8809A-1FP | N8809B-1FP | Option 053 | _ |
| decoder | | User-installed | N8809A-1FP | N8809B-1FP | N8809A-1NL | N8809B-1NL |
| | Floating | Transportable | N8809A-1TP | N8809B-1TP | N8809A-1TP | N8809B-1TP |
| | | Server-based | N5435A-049 | N5435A-049 | N5435A-049 | N5435A-049 |
| Serial data | Fixed | Factory-installed | E2688A-1FP | N5384A-1FP | Option 003 | Option 003 |
| analysis with | | User-installed | E2688A-1FP | N5384A-1FP | E2688A-1NL | N5384A-1NL |
| clock recovery (included in | Floating | Transportable | E2688A-1TP | N5384A-1TP | E2688A-1TP ^{1,2} | N5384A-1TP ^{1,2} |
| DSA model) | | Server-based | N5435A-003 | N5435A-003 | N5435A-003 | N5435A-003 |

1. Requires software 5.00 and above.

Software 4.30 or above requires Windows 7. N2753A Infiniium Windows XP to 7 OS upgrade kit (oscilloscope already has M890 motherboard). N2754A Infiniium Windows XP to 7 OS and M890 motherboard upgrade kit (oscilloscope without M890 motherboard). Verify the M890 motherboard using the procedure found in the Windows 7 upgrade kit data sheet with the publication number 5990-8569EN.

3. For full switch configuration, please refer to www.agilent.com/find/switching or the brochure Automated Switching Solution for Oscilloscopes with the publication number 5991-2413EN.

Other hardware, probes and accessories

| Model number | Description | Quantity |
|--------------|---|----------|
| 1169A | InfiniiMax II 12-GHz differential probe amplifier | 2 |
| N5380B | InfiniiMax II SMA probe adapter | 2 |
| E2669A | Differential probe connectivity kit (contains needed probe heads) | 1 |

Related Literature

| Publication title | Publication type | Publication number |
|--|------------------|--------------------|
| Infiniium 9000 Series Oscilloscopes | Data sheet | 5990-3746EN |
| Infiniium 90000 X-Series Oscilloscopes | Data sheet | 5990-5271EN |
| Infiniium 90000 Series Oscilloscopes | Data sheet | 5989-7819EN |
| Infiniium S-Series Oscilloscopes | Data sheet | 5991-3904EN |
| Infiniium Z-Series Oscilloscopes | Data sheet | 5991-3868EN |
| U7249A MIPI M-PHY Compliance Test Software for Infiniium Oscilloscopes | Data sheet | 5990-8933EN |



 Agilent Technologies Oscilloscopes

 Multiple form factors from 20 MHz to > 90 GHz | Industry leading specs | Powerful applications



myAgilent

www.agilent.com/find/myagilent A personalized view into the information most

relevant to you.



www.axiestandard.org

AdvancedTCA[®] Extensions for Instrumentation and Test (AXIe) is an open standard that extends the AdvancedTCA for general purpose and semiconductor test. Agilent is a founding member of the AXIe consortium.



www.lxistandard.org

LAN eXtensions for Instruments puts the power of Ethernet and the Web inside your test systems. Agilent is a founding member of the LXI consortium.



www.pxisa.org

PCI eXtensions for Instrumentation (PXI) modular instrumentation delivers a rugged, PC-based high-performance measurement and automation system.



Three-Year Warranty

www.agilent.com/find/ThreeYearWarranty Beyond product specification, changing the

ownership experience. Agilent is the only test and measurement company that offers threeyear warranty on all instruments, worldwide.



Agilent Assurance Plans

www.agilent.com/find/AssurancePlans Five years of protection and no budgetary surprises to ensure your instruments are operating to specifications and you can continually rely on accurate measurements.



www.agilent.com/quality Agilent Electronic Measurement Group DEKRA Certified ISO 9001:2008

Quality Management System

Agilent Channel Partners

www.agilent.com/find/channelpartners Get the best of both worlds: Agilent's measurement expertise and product breadth, combined with channel partner convenience.

www.agilent.com/ www.agilent.com/find/N8809A

For more information on Agilent Technologies' products, applications or services, please contact your local Agilent office. The complete list is available at:

www.agilent.com/find/contactus

| Americas | |
|----------------------|-----------------------------------|
| Canada | (877) 894 4414 |
| Brazil | (11) 4197 3600 |
| Mexico | 01800 5064 800 |
| United States | (800) 829 4444 |
| Asia Pacific | |
| Australia | 1 800 629 485 |
| China | 800 810 0189 |
| Hong Kong | 800 938 693 |
| India | 1 800 112 929 |
| Japan | 0120 (421) 345 |
| Korea | 080 769 0800 |
| Malaysia | 1 800 888 848 |
| Singapore | 1 800 375 8100 |
| Taiwan | 0800 047 866 |
| Other AP Countries | (65) 375 8100 |
| Europe & Middle East | |
| Belgium | 32 (0) 2 404 93 40 |
| Denmark | 45 45 80 12 15 |
| Finland | 358 (0) 10 855 2100 |
| France | 0825 010 700* |
| _ | *0.125 €/minute |
| Germany | 49 (0) 7031 464 6333 |
| Ireland | 1890 924 204 |
| Israel | 972-3-9288-504/544 |
| Italy Notherlands | 39 02 92 60 8484 |
| Netherlands | 31 (0) 20 547 2111 |
| Spain Sweden | 34 (91) 631 3300 0200-88 22 55 |
| United Kingdom | 44 (0) 118 927 6201 |
| omea Kinguom | (0) 110 327 0201 |
| | |

For other unlisted countries:

www.agilent.com/find/contactus

(BP-01-15-14)

Product specifications and descriptions in this document subject to change without notice.

© Agilent Technologies, Inc. 2012, 2014 Published in USA, May 20, 2014 5991-1533EN



Agilent Technologies