# Precision Measurement, Low Noise, Programmable DC Power Supplies



- Monitor load currents from 100nA to 6A with high accuracy
- Measure voltage and current with 6½-digit resolution
- Capture dynamic load currents as short as 140µs
- Output up to 192W of low noise, linear regulated power
- Programmable rise and fall times eliminate voltage overshoot and undershoot transients
- Built-in graphing simplifies analyzing trends or displaying voltage or current waveforms
- High resolution TFT display and soft-key/icon-based user interface simplify power supply operation
- Programmable output sequences reduce test times
- Sink up to 0.45A to discharge voltage quickly
- Digital I/O for direct communication with other devices and instruments
- GPIB, USB, and LAN interfaces
- Built-in web page simplifies automated control/monitoring
- Automate tests easily with KickStart start-up software

The Series 2280S Precision Measurement, Low Noise, Programmable DC Power Supplies are much more than just sources of clean power; they are also precision measurement instruments. They can source stable, low noise voltages as well as monitor load currents over a wide dynamic range from amps to nanoamps. The Model 2280S-32-6 can output up to 32V at up to 6A; the Model 2280S-60-3 can output up to 60V at up to 3.2A.

Both supplies use linear regulation to ensure low output noise and superior load current measurement sensitivity. A high resolution color Thin Film Transistor (TFT) screen displays a wide range of information on measurements. Soft-key buttons and a navigation wheel combine

with the TFT display to provide an easy-to-navigate user interface that speeds instrument setup and operation. In addition, built-in plotting functions allow monitoring trends such as drift. These supplies provide the flexibility required for both benchtop and automated test system applications. For example, they provide a list mode, triggers, and other speed optimization functions to minimize test time in automated testing applications.

## **DMM-Quality Low Current Measurements with High Resolution**

Unlike conventional power supplies, Series 2280S supplies can also make measurements with up to  $6\frac{1}{2}$  digits of resolution. Voltage output measurements can be resolved down to  $100\mu V$ . These supplies measure load currents from 100nA to amps and can resolve down to 10nA. Four load current measurement ranges (10A, 1A, 100mA, and 10mA) support measuring a device's full load current, standby mode current, and small sleep mode currents with DMM-quality accuracy. The high resolution allows characterizing small changes in load currents with confidence. It also makes it possible to make a broad range of measurements on a single range with excellent accuracy across both low and high current values.

### **Measure Rapidly Changing Loads**

To monitor fast-changing and pulse-like load currents properly, Series 2280S supplies offer the speed necessary to capture load changes that occur at intervals as short as  $140\mu s$ . This capability allows designers and manufacturers of portable, battery-operated devices to monitor load currents easily in all of a device's operating modes so they can determine the device's total power consumption.

This high speed measurement capability allows measuring each state of a power-up load sequence and a power-down sequence. Measurements can be made as fast as 2500 readings per second, making it possible to characterize and test the current draw at each of the start-up states.

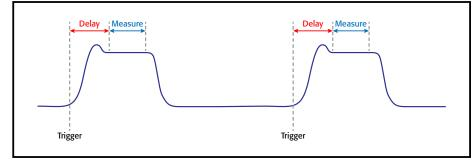


Figure 1. Make time-critical measurements on fast-changing or pulse-like loads. An external trigger initiates the acquisition. Programmable delay and measure times enable measurements at a specific time on the load current pulse.

1.888.KEITHLEY (U.S. only)



7007-2

7007-3

7007-4

# **Series 2280S**

# Precision Measurement, Low Noise, Programmable DC Power Supplies

## **Ordering Information**

2280S-32-6 Precision
Measurement DC

Power Supply, 32V, 6A

2280S-60-3 Precision Measurement DC Power Supply,

60V, 3.2A

### **Accessories Supplied**

Quick Start Guide KickStart Quick Start Guide User Documentation CD LAN Crossover Cable

Power Cord

Rear Panel Mating Connector with Cover

### **ACCESSORIES AVAILABLE**

Rear Panel Mating Connector and Cover
LAN Crossover Cable
USB Cable Type A to B, 1m (3.3 ft)
Trigger Link cable to connect 2280S digital I/O to Trigger Link I/O on other Keithley instruments
Single Fixed Rack-Mount Kit
Dual Fixed Rack-Mount Kit
Dual Fixed Rack-Mount Kit for one 2U Graphical Display Instrument and one Series 26xx Instrument
Dual Fixed Rack-Mount Kit for one 2U Graphical Display Instrument and one Series 24xx, Series 2000, or 2U Agilent Instrument
IEEE-488.2 Interface Board for the PCI Bus
IEEE-488.2 USB-GPIB Interface Adapter for USB Port with 2m (6.6 ft) cable
Double Shielded Premium IEEE-488
Interface Cables, 0.5m (1.6 ft)

Double Shielded Premium IEEE-488 Interface Cables, 2m (6.5 ft)

Double Shielded Premium IEEE-488 Interface Cables, 3m (10 ft)

Double Shielded Premium IEEE-488 Interface Cables, 4m (13 ft)

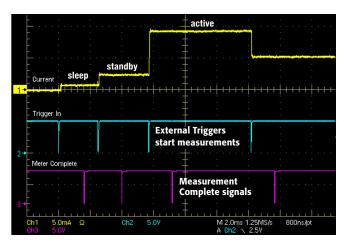


Figure 2. Measure the start-up load currents as a device powers up.

## **View and Control Every Parameter of the Supply for Maximum Performance**

The bright, 4.3-inch TFT display shows voltage and current readings, the source settings and many additional settings in large, easy-to-read characters. The icon-based main menu provides all the functions users can control and program for fast access to source setup, measurement setup, display formats, trigger options, and system settings. Menus are short, and the menu options you need are easy to find and clearly described, so that you can set up test parameters quickly by using the navigation wheel, keypad, or soft-keys. Many set-up parameters, such as for voltage and current settings, can be entered directly from the home screen; less complex tests don't even require accessing the main menu to make adjustments. Whether your test's requirements are uncomplicated or complex, the Series 2280S supplies provide a simple way to set up all the required parameters.



Figure 3. Adjust voltage, current, the current range, the measurement mode, protection levels, and other functions from the home screen.



Figure 4. Access the full functionality of the Series 2280S supplies from the main menu.

1.888.KEITHLEY (U.S. only)



# Precision Measurement, Low Noise, Programmable DC Power Supplies

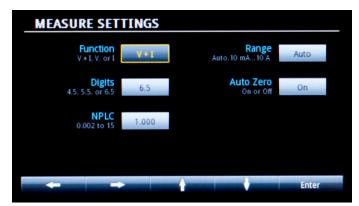


Figure 5. Configure the readback measurements exactly the way you need them using a Measure Sub-screen.

### **Controlled Rise and Fall Times Protect Devices Under Test**

Are you working on a device or a system with a high in-rush current? Series 2280S supplies allow programming the voltage output's rise time to slow the voltage ramp and avoid voltage overshoot, which could potentially damage the DUT. The voltage fall time can also be controlled to prevent a fast ramp down of the output voltage. Voltage rise and fall times can be set as slow as 10V/s or as fast as 100V/s. Small voltage transitions can be programmed to rise and fall as fast as 1000V/s.

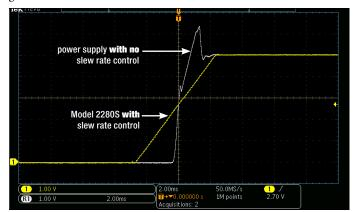


Figure 6. Programmable slew rates permit controlling voltage rise and fall rates, preventing undesirable transients during power up of capacitive loads.

## **Perform Semi-Automated Testing Right on Your Bench**

Test your design over its operating voltage range automatically or study how it responds to DC output changes by using the Series 2280S supplies' built-in List Mode function. Create and save up to 10 lists of sequenced voltage levels with up to 99 distinct voltages in each list. The duration of each voltage level can be set as short as 1ms or as long as 60s. Create simple linear ramps or any custom configuration from either the front panel or an interface bus. A single trigger will automatically execute the list once or multiple times.

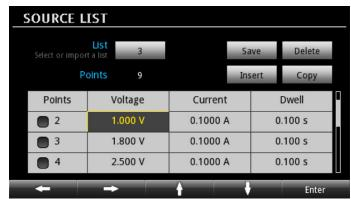


Figure 7A. Create an output sequence using the List setup screen.



Figure 7B. Use the list mode to step the output voltage automatically through a series of levels. The voltages were created by the list shown in Fig. 7A.

# Precision Measurement, Low Noise, Programmable DC Power Supplies

## **Trend Analysis and Load Current Characterization**

Use the built-in graphing function to monitor the stability of the load current or capture and display a dynamic load current. Or, use it to view a start-up or turn-off load current. Series 2280S supplies can take measurements quickly and store up to 2,500 measurement points. In addition to displaying a voltage or current waveform or both, they can compute statistics on the stored data. Statistical calculation options include average, maximum, minimum, peak-peak, and standard deviation. All the information you need is accessible through a few display menus.

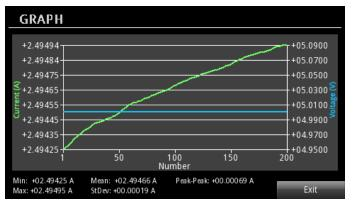


Figure 8. Monitor voltage, current, or both with the graphing function.

### Automate a test quickly and easily with KickStart software

Set up an automated test for the Series 2280S supplies in four simple steps with the KickStart start-up software. KickStart is available for installation on your PC via a free download from www.keithley.com. Once the program is open, perform these steps: create a test file, select the 2280S power supply, select the power supply application, and enter the test parameters. Run the test, and get results without having to write a line of code. KickStart provides both graph and spreadsheet displays. Data is saved to the test file, and the data can be exported to data analysis programs. Or take a screen shot of the plot for reproduction in test reports. Up to 15,000 data points can be stored. KickStart may be all the software you ever need.

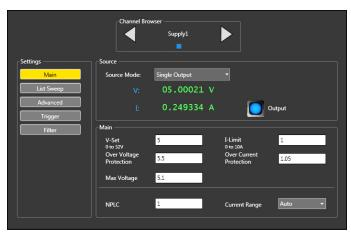


Figure 9. KickStart DC power main screen.

| Description |

Figure 10. KickStart plot with measurement table.

### **Optimized Performance for Production Test**

Series 2280S supplies are as powerful in a production test system as they are flexible on the R&D benchtop. In addition to their List Mode function, several other Series 2280S features help minimize test time in automated systems. For example, an external trigger input allows hardware synchronization and control by other instruments in the test system. To eliminate many system delays, Series 2280S supplies produce a "measurement complete output" to signal the test system when the supplies have completed their required actions. To reduce measurement time, the reading speed can be increased by reducing the acquisition time from power line cycle integration times, 16ms at 60 Hz (20 ms at 50 Hz), to  $33\mu s$  ( $40\mu s$ ). Furthermore, the Series 2280S supplies can sink up to 0.45A. Thus, these supplies can quickly discharge a voltage level and change to a different voltage.



Figure 11. Series 2280S rear panel showing the rear output connector with remote sense inputs, digital I/O, and the three interfaces (GPIB, USB, and LAN).

A choice of front or rear panel terminals provides enhanced connection flexibility. For maximum voltage accuracy, 4-wire remote sensing ensures that the output voltage programmed is actually the level applied to the load. In addition, the sense lines are monitored in order to detect any breaks in them. These features ensure any production problems can be quickly identified and corrected. Four additional digital I/O pins can pro-

1.888.KEITHLEY (U.S. only)





# Precision Measurement, Low Noise, Programmable DC Power Supplies

vide fault status outputs or control an external relay or status lamp. Series 2280S supplies can be controlled via their built-in GPIB, USB, or LAN interfaces. The USB interface is test and measurement system (TMC) compliant. The LXI Core compliant LAN interface supports controlling and monitoring a Series 2280S supply remotely, so test engineers can always access the power supply and view measurements, even if they're located on a different continent than their test systems.

To facilitate production test software development, native National Instruments LabVIEW™ drivers, IVI-C and IVI-COM drivers are available on the Keithley website, www.keithley.com.

## **Specifications**

23°C ±5°C with 1-hour instrument warm-up.

DC OUTPUT RATINGS		
	2280S-32-6	2280S-60-3
Voltage	0 to 32 V	0 to 60 V
Current	0 to 6 A	0 to 3.2 A
Maximum Power	192 W	192 W

### **VOLTAGE 1**

#### **SOURCE SETTING**

	22805-32-6	2280S-60-3
Accuracy	$\pm (0.02\% + 3 \text{ mV})$	$\pm (0.02\% + 6 \text{ mV})$
Resolution	1 mV	1 mV

#### 

## ADDITIONAL OFFSET AT FASTER MEASUREMENT SETTINGS

	22805-32-6	22805-60-3
5½ (0.1 PLC)	0.21 mV	0.40 mV
4½ (0.01 PLC)	1.44 mV	2.7 mV
31/2 (0.002 PLC)	7.60 mV	14.25 mV
•		

### **REGULATION**

	2280S-32-6	2280S-60-3
Load	$\pm (0.01\% + 2 \text{ mV})$	$\pm (0.01\% + 2 \text{ mV})$
Line	$\pm (0.01\% + 1 \text{ mV})$	$\pm (0.01\% + 1 \text{ mV})$

### OUTPUT RIPPLE AND NOISE

	2280S-32-6	2280S-60-3
Bandwidth 20Hz-20MHz	< 1mV <sub>RMS</sub>	< 2mV <sub>RMS</sub>
Danuwigth 20112-20MHz	< 5mV p-p	< 7mV p-p

LOAD TRANSIENT RECOVERY TIME: Resistive load change 50% load to 100% load or 100% load to 50% load: <50 $\mu$ s to within 15mV of V-set.

SLEW RATE: Rising voltage and falling voltage: 10V/s to 100V/s. Up to 1000V/s under limited conditions <sup>3</sup>. 100V/s (default). MAXIMUM SOURCE VOLTAGE DROP PER LEAD: To maintain specified voltage accuracy: 1V.

MAXIMUM SENSE HI AND SENSE LO LEAD RESISTANCE: To maintain specified voltage accuracy:  $2\Omega$ .

### **CURRENT**

### **CURRENT LIMIT SETTING**

	2280S-32-6	2280S-60-3
Full-scale Amps	6 A	3.2 A
Accuracy	$\pm (0.05\% + 5 \text{ mA})$	$\pm (0.05\% + 5 \text{ mA})$
Resolution	0.1 mA	0.1 mA

### MEASUREMENT 4 (120% over-range except 10A)

Range	Resolution	2280S-32-6	2280S-60-3
10 mA	10 nA	$\pm (0.05\% + 10 \mu\text{A})$	$\pm (0.05\% + 10 \mu\text{A})$
100 mA	100 nA	$\pm (0.05\% + 10 \mu\text{A})$	$\pm (0.05\% + 10 \mu\text{A})$
1 A	$1\mu\mathrm{A}$	$\pm (0.05\% + 250 \mu\text{A})$	$\pm (0.05\% + 250 \mu\text{A})$
10 A	$10~\mu\mathrm{A}$	$\pm (0.05\% + 250 \mu\text{A})$	$\pm (0.05\% + 250 \mu\text{A})$



# Precision Measurement, Low Noise, Programmable DC Power Supplies

SERVICES AVAILABLE		
2280S-32-6-EW	1 Additional Year of Factory Warranty (total of 4 years)	
2280S-32-6-5Y-EW	2 additional years of factory warran- ty beyond the 3-Year factory warran- ty (total of 5 years)	
C/2280S-32-6-3Y-STD	3 Calibrations Within 3 Years of Purchase	
C/2280S-32-6-3Y-DATA	3 (ANSI-Z540-1 compliant) Calibrations Within 3 Years of Purchase	
C/2280S-32-6-3Y-1702	3 (ISO 17025 Accredited) Calibrations within 3 Years of Purchase	
C/2280S-32-6-5Y-STD	5 Calibrations Within 5 Years of Purchase	
C/2280S-32-6-5Y-DATA	5 (ANSI-Z540-1 compliant) Calibrations Within 5 Years of Purchase	
C/2280S-32-6-5Y-1702	5 (ISO 17025 Accredited) Calibrations within 5 Years of Purchase	
2280S-60-3-EW	1 Additional Year of Factory Warranty (total of 4 years)	
2280S-60-3-5Y-EW	2 additional years of factory warran- ty beyond the 3-Year factory warran- ty (total of 5 years)	
C/2280S-60-3-3Y-STD	3 Calibrations Within 3 Years of Purchase	
C/2280S-60-3-3Y-DATA	3 (ANSI-Z540-1 compliant) Calibrations Within 3 Years of Purchase	
C/2280S-60-3-3Y-1702	3 (ISO 17025 Accredited) Calibrations within 3 Years of Purchase	
C/2280S-60-3-5Y-STD	5 Calibrations Within 5 Years of Purchase	
C/2280S-60-3-5Y-DATA	5 (ANSI-Z540-1 compliant) Calibrations Within 5 Years of Purchase	
C/2280S-60-3-5Y-1702	5 (ISO 17025 Accredited) Calibrations within 5 Years of	

Purchase

Measure Resolution			
and (NPLC)	Range	2280S-32-6	2280S-60-3
	10 mA	5.0 μΑ	5.0 μA
(1/ (0.1 DLC)	100 mA	20 μΑ	20 μΑ
5½ (0.1 PLC)	1 A	80 μΑ	80 μΑ
	10 A	2.0 mA	2.0 mA
	10 mA	20 μΑ	20 μΑ
½ (0.01 PLC)	100 mA	40 μΑ	40 μΑ
72 (0.01 PLC)	1 A	500 μA	500 μA
	10 A	10 mA	10 mA
	10 mA	30 μΑ	30 μΑ
1/ (0.002 DLC)	100 mA	250 μΑ	250 μΑ
½ (0.002 PLC)	1 A	25 mA	25 mA
	10 A	75 mA	75 mA

CURRENT PULSE MEASUREMENT 5			
	2280S-32-6	2280S-60-3	
Minimum Pulse Width (10mA and 100mA range) 6	2.1 ms	2.1 ms	
Minimum Pulse Width (1A and 10A range) 6	140 μs	140 μs	
Minimum time to capture two consecutive pulses	0.5 ms	0.5 ms	

REGULATION		
	2280S-32-6	2280S-60-3
Load	$\pm (0.01\% + 0.25 \text{ mA})$	$\pm (0.01\% + 0.25 \text{ mA})$
Line	$\pm (0.01\% \pm 0.25 \text{ mA})$	$\pm (0.01\% \pm 0.25 \text{ mA})$

OUTPUT RIPPLE AND NOISE				
	2280S-32-6	2280S-60-3		
Bandwidth 20Hz-20MHz	< 3mA RMS	< 3mA RMS		
MAXIMUM CONTINUOUS AVERAGE SINK CURRENT				
	22225 72 5	22225 52 7		

0.45 A ±15%

## SYSTEM MEASUREMENT SPEEDS

Non-programmable

	Settings	Settings Concurrent (V+I)		Current or Voltage (I or V)	
Readings/s	Measure Resolution and (NPLC)	Autozero On 60 Hz (50 Hz)	Autozero OFF 60 Hz (50 Hz)	Autozero On 60 Hz (50 Hz)	Autozero OFF 60 Hz (50 Hz)
	6½ (5 PLC)	2.0 (1.5)	5.4 (4.5)	2.5 (2.3)	9.0 (8.5)
'Read?' with BUS Transfer	6½ (1 PLC)	9.0 (8.0)	20 (18)	11.5 (9.5)	30.0 (28)
	5½ (0.1 PLC)	48 (38)	50 (48)	50.0 (48.0)	95.0 (85.0)
'*TRG'	4½ (0.01 PLC) 7	440 (430)		1915 (1820)	
into Memory	3½ (0.002 PLC) 7	510 (510)		2668 (2650)	

1.888.KEITHLEY (U.S. only)





0.45 A ±15%

# Precision Measurement, Low Noise, Programmable DC Power Supplies

PROTECTION			
Overvoltage Protection (OVP)	2280S-32-6	2280S-60-3	
Setting Accuracy	±(0.25% + 0.25 V)	±(0.25% + 0.5 V)	
Resolution	125 mV	250 mV	
Response Time	6 ms (typical) <sup>8</sup>	6 ms (typical) <sup>8</sup>	
Overcurrent Protection (OCP)	2280S-32-6	2280S-60-3	
Setting Accuracy	±(0.25% + 0.10 A)	±(0.25% + 0.10 A)	
Resolution	25 mA	12.5 mA	
Response Time	6 ms (typical) <sup>8</sup>	6 ms (typical)8	
Overtemperature Protection (OTP)	2280\$-32-6	2280S-60-3	
Output turn-off Temperature	>93°C (typical)	>93°C (typical)	
Response Time	6 ms (typical) <sup>8</sup>	6 ms (typical) <sup>8</sup>	

### **OTHER TIMING DATA**

CV TO CC TRANSITION TIME (V-Set = 5V, I-limit = 0.5A, Resistive Load change  $25\Omega$  to  $2.5\Omega$ ): 2.4ms. CC TO CV TRANSITION TIME (V-Set = 5V, I-limit = 0.5A, Resistive Load change  $2.5\Omega$  to  $25\Omega$ : 1.1ms. FUNCTION CHANGE (from detection of bus command to function change completed): 10ms (typical). OUTPUT OFF/ON (from detection of bus command to voltage beginning to decrease): 5ms (typical). REVERSE LEADS ACTUATION: 6ms (typical) $^8$ .

#### NOTES

- Specifications based on using remote sense connections. For 2-wire connections, add an offset of 0.5mV/A (Front terminals).
- 2. 6½ digit resolution, 1 PLC reading rate, filter on, autozero on.
- 100V/s to 1000V/s rise and fall slew rates: 2280S-32-6: limited to 5V changes at a maximum of 3A; between 0V to 5V, the load current can be up to full load, 6A 2280S-60-3: limited to 10V changes at a maximum of 2A; between 0V and 10V, the load current can be up to full load, 3.2A.
- 4. 6 ½ digit resolution, 1PLC integration time, Autozero: on, Filter: on 10mA and 100mA ranges: Source Delay: 2ms 1A and 10A ranges: Source Delay: 1ms.
- Settings: Autozero: off, 0.002 PLC, Arm Source: External, Trigger Source: Immediate, Filter: off 10mA and 100mA ranges: Source Delay: 2ms 1A and 10A ranges: Source Delay: 0ms or off
- Time includes trigger detection, jitter, and 0.002PLC integration time.
- Settings: Autozero: off, Output Delay: off, Source Delay: off, voltage output is constant, Measure Count: 1000.
- 8. Time defined as from detection of condition to start of output turn-off.
- 9. Filter on, 10mA and 100mA ranges: Source Delay: 2ms 1A and10A ranges: Source Delay: 1ms

### **GENERAL**

COMMON MODE CURRENT:  $< 6\mu$ A peak-peak.

CHASSIS ISOLATION: ±240V, any terminal to chassis. >1GΩ in parallel with <6.8nF.

TEMPERATURE COEFFICIENT: Add the following to all accuracy specifications when outside the range, 23°C ±5°C: (0.15 × specification)/°C for 0° to 18°C and 28° to 40°C.

MEASUREMENT DISPLAY MODES: Voltage and current, voltage only, current only.

**MEASUREMENT ACQUISITION CONTROL:** Continuous, Manual, External digital input, PC bus.

LIST MODE: Maximum number of stored lists: 9.

Number of points in a list: 2 – 99.

List Storage Location: Internal memory or USB memory stick.

### MATH AND FILTER FUNCTIONS:

REL: Removes offset from current reading display, Range: -1×10<sup>6</sup> to +1×10<sup>6</sup>.

**Mx+b:** Reading = x, M =  $-1 \times 10^6$  to  $+1 \times 10^6$ , b =  $-1 \times 10^6$  to  $+1 \times 10^6$ .

Filter: Moving average, Count: 2-100, Window: 0.01% to 100%.

### MEMORY BUFFER:

2500 locations; each location contains: Voltage measurement, current measurement, CV/CC Mode, and time stamp, NVRAM.

**DISPLAY:** 4.3 in. front panel color display, resolution: 480 pixels × 272 pixels.

### Display Modes:

Real time voltage and current readings and settings.

Plots of stored data: voltage vs data point, current vs data point, voltage and current vs. data point, 100 point resolution.

Plots can also display statistics: mean, maximum, minimum, peak-peak, standard deviation

Table of stored data: time/date, voltage, current.

Soft button and navigation wheel control.

### COMMUNICATIONS:

GPIB: IEEE-488.2 compliant and status model topology.

LAN: RJ-45 connector, 10/100BT, Auto MDIX.

IP Configuration: Static or DHCP.

LXI Core 2011, version 1.4,

USB: USB2.0 device (rear panel, type B), USBTMC compliant.

USB2.0 host (front panel, type A), full speed, support USB Flash Drives.

### INPUT CONNECTIONS

Front: (2-wire). Adjustable supporting, safety shrouded banana, spade lug, or wire.

Rear: (4-wire sense). 6-pin removal screw terminal, safety shrouded cover, removable local sense jumpers.

Note: Specifications are subject to change without notice.

**REAL-TIME CLOCK:** Capacitive charged, 20 days between next power on cycle at 23°C and ≤50%RH.

DIGITAL I/O: 9-pin female D-sub. 6 Input/Output pins.

#### Input Signal Levels:

0.7V (maximum logic low).

3.7V (minimum logic high).

### Input Voltage Limits:

-0.25V (Absolute minimum).

+5.25V (Absolute maximum).

Maximum Source Current: +2.0mA@ >2.7V (per pin).

Maximum Sink Current: -50 mA @ 0.7 V (per pin, solid-state fuse protected).

5V power supply, limited to 0.5A @>4V (solid-state fuse protected).

Trig In minimum pulse  $\geq 4\mu s$ , Logic Low pulse.

Meter Ready Pulse, 15–30μs, Logic Low Pulse.

EMC: Conforms to European Union EMC directive.

### SAFETY:

**U.S. NRTL Listing:** UL61010-1 3rd ed 2012 and UL61010-2-030:2012.

Canadian Certification: CAN/CSA C22.2 No. 61010-1 3rd ed 2012.

European Union Compliance: Low Voltage Directive .

COOLING: Forced air, side intake and rear exhaust.

**POWER SUPPLY:** 100V/120V/220V/240V ±10%.

 $\textbf{POWER LINE FREQUENCY:} \ 50/60 \text{Hz} \ \pm 3 \text{Hz}, \ automatically sensed at power-on}.$ 

POWER CONSUMPTION: 630VA peak.

OPERATING ENVIRONMENT: 0° to 40°C, ≤80% RH up to 35°C, non-condensing. Altitude: up to 2000 meters.

STORAGE ENVIRONMENT: -25° to 70°C.

LXI WEB BROWSER COMPATIBLE OPERATING SYSTEM AND SOFTWARE: Windows 2000,

Win 7 and XP compatible, supports Web browsers with Java plug-in (requires Java plug-in 1.7 or higher). Web page served by Model 2280S.

**RACK DIMENSIONS:** (W×H×D), without boot:  $213.8 \times 88.4 \times 383.3$ mm ( $8.42 \times 3.48 \times 15.1$  in.).

**BENCH DIMENSIONS:** (W×H×D) with boot: 255.3 × 107.2 × 415.0mm (10.1 × 4.22 × 16.34 in.)

**SHIPPING WEIGHT:** 13.29kg (29.3 lbs.). **NET WEIGHT:** 10.85kg (23.9 lbs.).

WARRANTY: 3 years.



Specifications are subject to change without notice. All Keithley trademarks and trade names are the property of Keithley Instruments.

All other trademarks and trade names are the property of their respective companies.



A Greater Measure of Confidence

KEITHLEY INSTRUMENTS ■ 28775 AURORA RD. ■ CLEVELAND, OH 44139-1891 ■ 440-248-0400 ■ Fax: 440-248-6168 ■ 1-888-KEITHLEY ■ www.keithley.com

### **BENELUX**

+31-40-267-5506 www.keithley.nl

### BRAZIL

55-11-4058-0229 www.keithley.com

### CHINA

86-10-8447-5556 www.keithley.com.cn

## FRANCE

+33-01-69-86-83-60 www.keithley.fr

### **GERMANY**

+49-89-84-93-07-40 www.keithley.de

### INDIA

080-30792600 www.keithley.in

### **ITALY**

+39-049-762-3950 www.keithley.it

### **JAPAN**

81-120-441-046 www.keithley.jp

### **KOREA**

82-2-6917-5000 www.keithley.co.kr

### **MALAYSIA**

60-4-643-9679 www.keithley.com

### **MEXICO**

52-55-5424-7907 www.keithley.com

### **RUSSIA**

+7-495-664-7564 www.keithley.ru

### **SINGAPORE**

01-800-8255-2835 www.keithley.com.sg

### TAIWAN

886-3-572-9077 www.keithley.com.tw

## UNITED KINGDOM

+44-1344-39-2450 www.keithley.co.uk

For further information on how to purchase or to locate a sales partner please visit www.keithley.com/buy